FINAL SCORE	
White 0-1 (0-0)	12
Orange 1-0 (0-0)	27

April 06, 2024 • Memorial Stadium (Clemson, South Carolina)

FINAL STATISTICS

Game Summary White vs. Orange (Final) 04/06/2024 at Clemson, South Carolina



White (0-1; 0-0) vs. Orange (1-0; 0-0) Date: 04/06/2024 • Site: Clemson, South Carolina • Stadium: Memorial Stadium Kickoff time: 01:03 PM • End of Game: 03:31 PM • Total elapsed time: 02:28

Attendance: 47000

Temperature: 58 • Wind: N 5mph • Weather: Sunny

SCORING SUMMARY

Score by Quarters	1	2	3	4	Total
White	3	9	0	0	12
Orange	14	7	3	3	27

Qtr	Time	Scoring Play	V-H
1st	06:36	WHI - Hauser,Nolan 29 yd FG , 6-18 02:38	3-0
1st	01:31	ORA - Wesco Jr.,Bryant 9 yd TD PASS from Pearman,Trent (PAT Kick by Gunn III,Robert GOOD) , 5-57 01:31	3-7
1st	01:16	ORA - Anderson, Jamal 0 yd TD (PAT Kick by Gunn III, Robert GOOD),	3-14
2nd	12:52	WHI - Hauser,Nolan 48 yd FG , 9-44 03:24	6-14
2nd	05:42	ORA - Streko,Peyton 1 yd TD RUSH (PAT Kick by Gunn III,Robert GOOD) , 15-75 07:10	6-21
2nd	03:45	WHI - Pearman,Trent 49 yd TD RUSH , 5-75 01:57	12-21
3rd	11:08	ORA - Gunn III,Robert 36 yd FG , 10-56 03:52	12-24
4th	01:29	ORA - Castner, Quinn 28 yd FG , 11-32 05:09	12-27

OFFICIALS

Line judge: Field judge: Back judge: Side judge: Center judge: Referee: Pitts,Ted Umpire:



Average Per Attempt Average Per Completion Average Per Completion Basing Touchdowns Control Offensive plays Total Offensive plays Average Gain Per Play Total Offensive plays Average Gain Per Play Average Sin Per Play Benalties: Number-Lost O-0 Penalties: Number-Yards Publiss: Number-Yards Publiss: Number-Yards Publiss: Number-Yards Publiss: Number-Yards Publiss: Number-Yards Publiss: Number-Yards Average Yards Per Punt Average Yards Per Punt Average Yards Average Yards Average Yards Average Yards Average Yards Average Yards Per Kickoff Average Yards Per Kickoff Average Yards Per Kickoff Average Yards Per Kickoff Average Per Kickoff Average Per Return	ORA
Passing Penalty 5 NET YARDS RUSHING 44 Rushing Attempts 28 Average Per Rush 1.6 Rushing Touchdowns 1 Yards Gained Rushing 102 Yards Lost Rushing 58 NET YARDS PASSING 136 Completions-Attempts-Int 17-30-2 Average Per Attempt 4.5 Average Per Completion 8 Passing Touchdowns 0 TOTAL OFFENSIVE YARDS 180 Total Offensive plays 58 Average Gain Per Play 3.1 Fumbles: Number-Lost 0-0 Penalties: Number-Yards 5-50 PUNTS-YARDS 4-175 4 Average Yards Per Punt 43.8 1 Net Yards Per Punt 43.8 1 Net Yards Per Punt 43.8 1 Touchbacks 0 0 Fair catch 3 1 Net Yards Per Kickoff 64.8 1 Touchbacks 0 0	21
Penalty 5 NET YARDS RUSHING 44 Rushing Attempts 28 Average Per Rush 1.6 Rushing Touchdowns 1 Yards Gained Rushing 102 Yards Lost Rushing 58 NET YARDS PASSING 13 Completions-Attempts-Int 17-30-2 23- Average Per Attempt 4.5 Average Per Completion 8 Penalticular Average Per Completion 8 Penalticular Average Gain Per Completion 8 Penalticular Average Gain Per Play 180 Total Offensive plavs 58 Average Gain Per Play 180 Total Offensive plavs 58 Average Gain Per Play 3.1 Fumbles: Number-Lost 0-0 Penalties: Number-Vards 5.50 Penalties: Number-Vards 4.175 4 Average Yards Per Punt 43.8 4.175 4 Average Yards Per Punt 43.8 4.175 4 Average Yards Per Nickoff 43.8 4.259 6 Fair catch 3 4.259 6 KICKOFFS-YARDS 4.259	4
NET YARDS RUSHING 44 Rushing Attempts 28 Average Per Rush 1.6 Rushing Touchdowns 1 Yards Gained Rushing 102 Yards Lost Rushing 58 NET YARDS PASSING 136 Completions-Attempts-Int 17-30-2 23- Average Per Completion 8 Passing Touchdowns 0 0 TOTAL OFFENSIVE YARDS 180 180 Total Offensive plays 58 4-17 Average Gain Per Play 3.1 5-10 Fumbles: Number-Lost 0-0 0 Penalties: Number-Yards 5.50	13
Rushing Attempts 28 Average Per Rush 1.6 Rushing Touchdowns 1 Yards Gained Rushing 102 Yards Lost Rushing 58 NET YARDS PASSING 136 Completions-Attempts-Int 17-30-2 23- Average Per Attempt 4.5 4.5 Average Per Completion 8 8 Passing Touchdowns 0 0 TOTAL OFFENSIVE YARDS 180 180 Total Offensive plays 58 4 Average Gain Per Play 3.1 180 Fumbles: Number-Vards 0 0 Penalties: Number-Vards 5.5 0 Punts-Yards 5.5 0 Punts-Yards 4.175 4 Average Yards Per Punt 43.8 1 Net Yards Per Punt 43.8 1 Inside 20 0 0 0 54 Yards 1 1 0 Fair catch 3 0 0 KIC	4
Average Per Rush 1.6 Rushing Touchdowns 1 Yards Cained Rushing 102 Yards Lost Rushing 58 NET YARDS PASSING 136 Completions-Attempts-Int 17-30-2 23-40-40-40 Average Per Attempt 4.5 Average Per Completion 8 8 Passing Touchdowns 0 0 TOTAL OFFENSIVE YARDS 180 180 Total Offensive plays 58 40-42 Average Gain Per Play 3.1 40-42 Fumbles: Number-Yards 5-50 5-50 PUNTS-YARDS 4-175 4 Average Yards Per Punt 43.8 4-175 4 Average Yards Per Punt 43.8 4-175 4 Net Yards 1 1 1 Touchbacks 0 0 5-50 Fair catch 3 1 1 KICKOFFS-YARDS 4-259 6 Average Yards Per Kickoff 64.8 64.8 Net Yards P	59
Rushing Touchdowns 1 Yards Gained Rushing 102 Yards Lost Rushing 58 NET YARDS PASSING 136 Completions-Attempts-Int 17-30-2 23- Average Per Attempt 4.5 Average Per Completion 8 8 Passing Touchdowns 0 180 TOTAL OFFENSIVE YARDS 180 180 Total Offensive plays 58 4 Average Gain Per Play 3.1 5 Fumbles: Number-Vards 5-50 6 Penalties: Number-Yards 5-50 6 Punts: Number-Yards 4-175 4 Average Yards Per Punt 43.8 4 Net Yards Per Punt 43.8 4 Inside 20 0 0 50+ Yards 1 1 Touchbacks 0 0 Fair catch 3 4 Average Yards Per Kickoff 64.8 64.8 Net Yards Per Kickoff 64.8 64.8 Net Yards	25
Rushing Touchdowns 1 Yards Gained Rushing 58 NET YARDS PASSING 136 Completions-Attempts-Int 17-30-2 23-Average Per Attempt Average Per Completion 8 Passing Touchdowns 0 54-Average Per Completion Passing Touchdowns 0 180 TOTAL OFFENSIVE YARDS 180 180 Total Offensive plays 58 4-Verage Gain Per Play 3.1 Fumbles: Number-Lost 0-0 0 Penalties: Number-Yards 5-50 0 Punts: YarDS 4-175 4 Average Yards Per Punt 43.8 4 Net Yards Per Punt 43.8 4 Net Yards Per Punt 43.8 4 Touchbacks 0 0 Fair catch 3 4 KICKOFFS-YARDS 4-259 6 Average Yards Per Kickoff 64.8 64.8 Net Yards Per Kickoff 64.8 64.8 Net Yards Per Return 0 0	2.4
Yards Gained Rushing 58 NET YARDS PASSING 136 Completions-Attempts-Int 17-30-2 23-40-40-40-40-40-40-40-40-40-40-40-40-40-	1
Yards Lost Rushing 58 NET YARDS PASSING 136 Completions-Attempts-Int 17-30-2 23-4 Average Per Attempt 4.5 Average Per Completion 8 8 Passing Touchdowns 0 180 TOTAL OFFENSIVE VARDS 180 180 Total Offensive plays 58 3.1 Average Gain Per Play 3.1 5-50 Fumbles: Number-Lost 0-0 0 Penalties: Number-Yards 5-50 4 Punts: Number-Vards 5-50 4 Average Yards Per Punt 43.8 4 Net Yards Per Punt 43.8 4 Net Yards Per Punt 43.8 4 Touchbacks 0 0 Fair catch 3 4 KICKOFFS-YARDS 4-259 6 Average Yards Per Kickoff 64.8 4 Net Yards Per Kickoff 64.8 4 Touchbacks 3 3 Punt returns: Number-Yards-TD 0-0-0	84
Completions-Attempts-Int 17-30-2 23-Average Per Attempt 4.5 Average Per Completion 8 8 Passing Touchdowns 0 0 TOTAL OFFENSIVE YARDS 180 180 Total Offensive plays 58 48 Average Gain Per Play 3.1 1 Fumbles: Number-Lost 0-0 0 Penalties: Number-Yards 5-50 1 PUNTS-YARDS 4-175 4 Average Yards Per Punt 43.8 1 Net Yards Per Punt 43.8 1 Inside 20 0 0 0 50+ Yards 1 1 1 Touchbacks 0 0 0 Fair catch 3 0 1 KICKOFFS-YARDS 4-259 6 Average Yards Per Kickoff 64.8 0 Net Yards Per Kickoff 64.8 0 Net Yards Per Kickoff 64.8 0 Touchbacks 3 0 Net Yards Per	25
Average Per Attempt 4.5 Average Per Completion 8 Passing Touchdowns 0 TOTAL OFFENSIVE YARDS 180 Total Offensive plays 58 Average Gain Per Play 3.1 Fumbles: Number-Lost 0-0 Penalties: Number-Yards 5-50 PUNTS-YARDS 4-175 4 Average Yards Per Punt 43.8 4 Net Yards Per Punt 43.8 4 Inside 20 0 0 50+ Yards 1 0 Touchbacks 0 0 Fair catch 3 4 KICKOFFS-YARDS 4-259 6 Average Yards Per Kickoff 64.8 4 Net Yards Per Kickoff 64.8 4 Net Yards Per Kickoff 64.8 4 Net Yards Per Return 0 0 Kickoff returns: Number-Yards-TD 0-0-0 0 Average Per Return 0 0 Interceptions: Number-Yards-TD 1-44-0 2- Fumble Returns: Number-Yards-TD 1-44-0 2- <td>271</td>	271
Average Per Attempt 4.5 Average Per Completion 8 Passing Touchdowns 0 TOTAL OFFENSIVE YARDS 180 Total Offensive plays 58 Average Gain Per Play 3.1 Fumbles: Number-Lost 0-0 Penalties: Number-Yards 5-50 PUNTS-YARDS 4-175 4 Average Yards Per Punt 43.8 4 Net Yards Per Punt 43.8 4 Inside 20 0 0 50+ Yards 1 0 Touchbacks 0 0 Fair catch 3 4 KICKOFFS-YARDS 4-259 6 Average Yards Per Kickoff 64.8 4 Net Yards Per Kickoff 64.8 4 Net Yards Per Kickoff 64.8 4 Net Yards Per Return 0 0 Kickoff returns: Number-Yards-TD 0-0-0 0 Average Per Return 0 0 Interceptions: Number-Yards-TD 1-44-0 2- Fumble Returns: Number-Yards-TD 1-44-0 2- <td>3-39-1</td>	3-39-1
Passing Touchdowns 0 TOTAL OFFENSIVE YARDS 180 Total Offensive plays 58 Average Gain Per Play 3.1 Fumbles: Number-Lost 0-0 Penalties: Number-Yards 5-50 PUNTS-YARDS 4-175 4 Average Yards Per Punt 43.8 1 Net Yards Per Punt 43.8 1 Inside 20 0 0 2 5-b Yards 1 1 1 Touchbacks 0 0 2 Fair catch 3 2 6 KICKOFFS-YARDS 4-259 6 Average Yards Per Kickoff 64.8 4-259 6 Average Yards Per Kickoff 64.8 4-259 6 Net Yards Per Kickoff 64.8 6 6 Touchbacks 3 3 9 Punt returns: Number-Yards-TD 0-0-0 0 0 Average Per Return 0 0 0 Average Per Return 0	6.9
Passing Touchdowns 0 TOTAL OFFENSIVE YARDS 180 Total Offensive plays 58 Average Gain Per Play 3.1 Fumbles: Number-Lost 0-0 Penalties: Number-Yards 5-50 PUNTS-YARDS 4-175 4 Average Yards Per Punt 43.8 4-175 4 Average Yards Per Punt 43.8 1 4 4 4 4 4 4 4 4 4 4 4 8 1 4 4 4 8 1 4 4 8 1 4 4 4 8 1 4 4 2 4 2 9 6 4 4 2 4 2 9 6 4 4 2 4 2 9 6 4 4 2 4 2 9 6 4 4 2 4 2 4 2 9 6 4 4 2 <td>11.8</td>	11.8
Total Offensive plays 58 Average Gain Per Play 3.1 Fumbles: Number-Lost 0-0 Penalties: Number-Yards 5-50 PUNTS-YARDS 4-175 4 Average Yards Per Punt 43.8 43.8 Net Yards Per Punt 43.8 43.8 Inside 20 0 50-7 50+ Yards 1 50-7 Touchbacks 0 6 Fair catch 3 6 KICKOFFS-YARDS 4-259 6 Average Yards Per Kickoff 64.8 64.8 Net Yards Per Kickoff 64.8 64.8 Touchbacks 3 7 Punt returns: Number-Yards-TD 0-0 0 Average Per Return 0 0 Average Per Return 0 0 Miscellaneous Yards 0-0 0 Fumble Returns: Number-Yards-TD 1-44-0 2-4 Fumble Returns: Number-Yards 0 0 Miscellaneous Yards 0 0 <tr< td=""><td>1</td></tr<>	1
Average Gain Per Play 3.1 Fumbles: Number-Lost 0-0 Penalties: Number-Yards 5-50 PUNTS-YARDS 4-175 4 Average Yards Per Punt 43.8 1 Net Yards Per Punt 43.8 1 Inside 20 0 0 5-50 50+ Yards 1 1 Touchbacks 0 0 5-1 Fair catch 3 3 1 KICKOFFS-YARDS 4-259 6 6 Average Yards Per Kickoff 64.8 64.8 6 Net Yards Per Kickoff 64.8 64.8 6 Net Yards Per Kickoff 64.8 6 6 Punt returns: Number-Yards-TD 0-0-0 0 0 Average Per Return 0 0 0 Kickoff returns: Number-Yards-TD 0-0-0 0 0 Average Per Return 0 0 0 Interceptions: Number-Yards-TD 1-44-0 2- Fumble Returns: Number-Yards 0 0 Miscellaneous Yards 0 0 </td <td>330</td>	330
Average Gain Per Play 3.1 Fumbles: Number-Lost 0-0 Penalties: Number-Yards 5-50 PUNTS-YARDS 4-175 4 Average Yards Per Punt 43.8 43.8 Inside 20 0 0 50+ Yards 1 1 Touchbacks 0 0 Fair catch 3 KICKOFFS-YARDS 4-259 6 Average Yards Per Kickoff 64.8 4-259 6 Average Per Return 0 0 0 Kickoff returns: Number-Yards-TD 0-0-0 0 0 Average Per Return 0 0 0 Interceptions: Number-Yards-TD 1-44-0 2- Fumble Returns: Number-Yards 0 0 Miscellaneous Yards <	64
Fumbles: Number-Lost 0-0 Penalties: Number-Yards 5-50 PUNTS-YARDS 4-175 4 Average Yards Per Punt 43.8 1 Net Yards Per Punt 43.8 1 Inside 20 0 0 5-50 50+ Yards 1 1 1 Touchbacks 0 3 1 1 1 Fair catch 3 4-259 6 6 6 6 6 4 259 6 7 6 6 6	5.2
Penalties: Number-Yards 5-50 PUNTS-YARDS 4-175 4 Average Yards Per Punt 43.8 43.8 Inside 20 0 50+ Yards 1 Touchbacks 0 50+ Yards 1 60+ Yards 1 50+ Yards 1 60+ Yards 70+ Yards	0-0
PUNTS-YARDS 4-175 4 Average Yards Per Punt 43.8 43.8 Net Yards Per Punt 43.8 43.8 Inside 20 0 50-50 50+ Yards 1 50-50 Touchbacks 0 60-50 Fair catch 3 64.8 KICKOFFS-YARDS 4-259 6 Average Yards Per Kickoff 64.8 64.8 Net Yards Per Kickoff 64.8 64.8 Touchbacks 3 6 Punt returns: Number-Yards-TD 0-0-0 0 Kickoff returns: Number-Yards-TD 0-0-0 0 Average Per Return 0 0 Interceptions: Number-Yards-TD 1-44-0 2-50 Fumble Returns: Number-Yards 0-0 0 Miscellaneous Yards 0 0 Possession Time 29:31 3 1st Quarter 06:38 0 2nd Quarter 06:38 0 2nd Quarter 06:01 0 2nd	8-79
Average Yards Per Punt 43.8 Net Yards Per Punt 43.8 Inside 20 0 50+ Yards 1 Touchbacks 0 Fair catch 3 KICKOFFS-YARDS 4-259 6 Average Yards Per Kickoff 64.8 64.8 Net Yards Per Kickoff 64.8 64.8 Touchbacks 3 7 Punt returns: Number-Yards-TD 0-0-0 0 Average Per Return 0 0 Kickoff returns: Number-Yards-TD 0-0-0 0 Average Per Return 0 0 Interceptions: Number-Yards-TD 1-44-0 2- Fumble Returns: Number-Yards 0-0 0 Miscellaneous Yards 0 0 Possession Time 29:31 3 1st Quarter 06:38 0 2nd Quarter 06:38 0 3rd Quarter 06:01 0 4th Quarter 06:01 0 Third-Down Conversions 2 of 11 6 Ath Quarter 0 0	4-156
Net Yards Per Punt 43.8 Inside 20 0 50+ Yards 1 Touchbacks 0 Fair catch 3 KICKOFFS-YARDS 4-259 6 Average Yards Per Kickoff 64.8 64.8 Net Yards Per Kickoff 64.8 1 Touchbacks 3 1 Punt returns: Number-Yards-TD 0-0-0 0 Average Per Return 0 0 Kickoff returns: Number-Yards-TD 0-0-0 0 Average Per Return 0 0 Interceptions: Number-Yards-TD 1-44-0 2- Fumble Returns: Number-Yards 0-0 0 Miscellaneous Yards 0 0 Possession Time 29:31 3 1st Quarter 09:20 0 2nd Quarter 06:38 0 3rd Quarter 06:01 0 4th Quarter 06:01 0 Third-Down Conversions 2 of 11 6 of 12	39.0
Inside 20 0 50+ Yards 1 Touchbacks 0 Fair catch 3 KICKOFFS-YARDS 4-259 6 Average Yards Per Kickoff 64.8 1 Net Yards Per Kickoff 64.8 1 Touchbacks 3 1 Punt returns: Number-Yards-TD 0-0-0 0 Average Per Return 0 0 Kickoff returns: Number-Yards-TD 1-44-0 2- Fumble Returns: Number-Yards 0-0 0 Miscellaneous Yards 0 0 Possession Time 29:31 3 1st Quarter 06:38 0 2nd Quarter 06:38 0 3rd Quarter 06:01 0 4th Quarter 06:01 0 Third-Down Conversions 2 of 11 6 of 12	39.0
50+ Yards 1 Touchbacks 0 Fair catch 3 KICKOFFS-YARDS 4-259 6 Average Yards Per Kickoff 64.8 64.8 Net Yards Per Kickoff 64.8 64.8 Touchbacks 3 9 Punt returns: Number-Yards-TD 0-0-0 0 Average Per Return 0 0 Kickoff returns: Number-Yards-TD 1-44-0 2- Fumble Returns: Number-Yards 0-0 0 Miscellaneous Yards 0 0 Possession Time 29:31 3 1st Quarter 09:20 0 2nd Quarter 06:38 0 3rd Quarter 06:01 0 4th Quarter 06:01 0 Third-Down Conversions 2 of 11 6 of 0	2
Touchbacks 0 Fair catch 3 KICKOFFS-YARDS 4-259 6 Average Yards Per Kickoff 64.8 64.8 Net Yards Per Kickoff 64.8 5 Touchbacks 3 5 Punt returns: Number-Yards-TD 0-0-0 0 Average Per Return 0 0 Kickoff returns: Number-Yards-TD 0-0-0 0 Average Per Return 0 0 Interceptions: Number-Yards-TD 1-44-0 2- Fumble Returns: Number-Yards 0-0 0 Miscellaneous Yards 0 0 Possession Time 29:31 3 1st Quarter 09:20 0 2nd Quarter 06:38 0 3rd Quarter 06:38 0 4th Quarter 06:01 0 Third-Down Conversions 2 of 11 6 of 0	0
Fair catch 3 KICKOFFS-YARDS 4-259 6 Average Yards Per Kickoff 64.8 64.8 Net Yards Per Kickoff 64.8 64.8 Touchbacks 3 7 Punt returns: Number-Yards-TD 0-0-0 0 Average Per Return 0 0 Kickoff returns: Number-Yards-TD 0-0-0 0 Average Per Return 0 0 Interceptions: Number-Yards-TD 1-44-0 2- Fumble Returns: Number-Yards 0-0 0 Miscellaneous Yards 0 0 Possession Time 29:31 3 1st Quarter 09:20 0 2nd Quarter 06:38 0 3rd Quarter 06:01 0 4th Quarter 06:01 0 Third-Down Conversions 2 of 11 6 constants	0
KICKOFFS-YARDS 4-259 6 Average Yards Per Kickoff 64.8 Net Yards Per Kickoff 64.8 Touchbacks 3 Punt returns: Number-Yards-TD 0-0-0 0 Average Per Return 0 Kickoff returns: Number-Yards-TD 0-0-0 0 Average Per Return 0 0 Interceptions: Number-Yards-TD 1-44-0 2- Fumble Returns: Number-Yards 0-0 0 Miscellaneous Yards 0 0 Possession Time 29:31 3 1st Quarter 09:20 0 2nd Quarter 06:38 0 3rd Quarter 07:32 0 4th Quarter 06:01 0 Third-Down Conversions 2 of 11 6 of 0	4
Average Yards Per Kickoff 64.8 Net Yards Per Kickoff 64.8 Touchbacks 3 Punt returns: Number-Yards-TD 0-0-0 0 Average Per Return 0 Kickoff returns: Number-Yards-TD 0-0-0 0 Average Per Return 0 0 Interceptions: Number-Yards-TD 1-44-0 2- Fumble Returns: Number-Yards 0-0 0 Miscellaneous Yards 0 0 Possession Time 29:31 3 1st Quarter 09:20 0 2nd Quarter 06:38 0 3rd Quarter 07:32 0 4th Quarter 06:01 0 Third-Down Conversions 2 of 11 6 of 12	6-384
Net Yards Per Kickoff 64.8 Touchbacks 3 Punt returns: Number-Yards-TD 0-0-0 0 Average Per Return 0 Kickoff returns: Number-Yards-TD 0-0-0 0 Average Per Return 0 0 Interceptions: Number-Yards-TD 1-44-0 2- Fumble Returns: Number-Yards 0-0 0 Miscellaneous Yards 0 0 Possession Time 29:31 3 1st Quarter 09:20 0 2nd Quarter 06:38 0 3rd Quarter 07:32 0 4th Quarter 06:01 0 Third-Down Conversions 2 of 11 6 of 10	64
Touchbacks 3 Punt returns: Number-Yards-TD 0-0-0 0 Average Per Return 0 Kickoff returns: Number-Yards-TD 0-0-0 0 Average Per Return 0 Interceptions: Number-Yards-TD 1-44-0 2- Fumble Returns: Number-Yards 0-0 Miscellaneous Yards 0 0 Possession Time 29:31 3 1st Quarter 09:20 0 2nd Quarter 06:38 0 3rd Quarter 07:32 0 4th Quarter 06:01 0 Third-Down Conversions 2 of 11 6 of 12	64
Punt returns: Number-Yards-TD 0-0-0 0 Average Per Return 0 0 Kickoff returns: Number-Yards-TD 0-0-0 0 Average Per Return 0 0 Interceptions: Number-Yards-TD 1-44-0 2- Fumble Returns: Number-Yards 0-0 0 Miscellaneous Yards 0 0 Possession Time 29:31 3 1st Quarter 09:20 0 2nd Quarter 06:38 0 3rd Quarter 07:32 0 4th Quarter 06:01 0 Third-Down Conversions 2 of 11 6 of 10	5
Average Per Return 0 Kickoff returns: Number-Yards-TD 0-0-0 0 Average Per Return 0 Interceptions: Number-Yards-TD 1-44-0 2- Fumble Returns: Number-Yards 0-0 Miscellaneous Yards 0 0 Possession Time 29:31 3 1st Quarter 09:20 0 2nd Quarter 06:38 0 3rd Quarter 07:32 0 4th Quarter 06:01 0 Third-Down Conversions 2 of 11 6 of 12	0-0-0
Kickoff returns: Number-Yards-TD 0-0-0 0 Average Per Return 0 Interceptions: Number-Yards-TD 1-44-0 2- Fumble Returns: Number-Yards 0-0 Miscellaneous Yards 0 0 Possession Time 29:31 3 1st Quarter 09:20 0 2nd Quarter 06:38 0 3rd Quarter 07:32 0 4th Quarter 06:01 0 Third-Down Conversions 2 of 11 6 of 10	0 0 0
Average Per Return 0 Interceptions: Number-Yards-TD 1-44-0 2- Fumble Returns: Number-Yards 0-0 Miscellaneous Yards 0 0 Possession Time 29:31 3 1st Quarter 09:20 0 2nd Quarter 06:38 0 3rd Quarter 07:32 0 4th Quarter 06:01 0 Third-Down Conversions 2 of 11 6 of 10	0-0-0
Interceptions: Number-Yards-TD 1-44-0 2- Fumble Returns: Number-Yards 0-0 Miscellaneous Yards 0 Possession Time 29:31 3 1st Quarter 09:20 0 2nd Quarter 06:38 0 3rd Quarter 07:32 0 4th Quarter 06:01 0 Third-Down Conversions 2 of 11 6 of 12	0 0 0
Fumble Returns: Number-Yards 0-0 Miscellaneous Yards 0 Possession Time 29:31 3 1st Quarter 09:20 0 2nd Quarter 06:38 0 3rd Quarter 07:32 0 4th Quarter 06:01 0 Third-Down Conversions 2 of 11 6 cm	2-24-0
Miscellaneous Yards 0 Possession Time 29:31 3 1st Quarter 09:20 0 2nd Quarter 06:38 0 3rd Quarter 07:32 0 4th Quarter 06:01 0 Third-Down Conversions 2 of 11 6 or	0-0
Possession Time 29:31 3 1st Quarter 09:20 0 2nd Quarter 06:38 0 3rd Quarter 07:32 0 4th Quarter 06:01 0 Third-Down Conversions 2 of 11 6 or	0
1st Quarter 09:20 0 2nd Quarter 06:38 0 3rd Quarter 07:32 0 4th Quarter 06:01 0 Third-Down Conversions 2 of 11 6 or	30:29
2nd Quarter 06:38 0 3rd Quarter 07:32 0 4th Quarter 06:01 0 Third-Down Conversions 2 of 11 6 or	05:40
3rd Quarter 07:32 0 4th Quarter 06:01 0 Third-Down Conversions 2 of 11 6 or	08:22
4th Quarter 06:01 0 Third-Down Conversions 2 of 11 6 or 10	07:28
Third-Down Conversions 2 of 11 6 of	07.20
	6 of 14
Fourth-Down Conversions 0 of 2 0	0 of 0
	4 of 5
Touchdowns 0	2
	2 of 3
,	9-47
	4.0-58
Forced Three-And-Outs 4	3
Total TDs 1	3
PAT Kicks 0-0	3-3
Field Goals 2-2	2-4
Points off turnovers 3	0



WHITE

Rushing	No.	Gain	Loss	Net	TD	Lg	Avg
Pearman,Trent	4	61	5	56	1	49	14
Eziomume,David	8	14	3	11	0	5	1.4
Adams Jr.,Keith	6	7	7	0	0	3	0
Kelley,Misun	1	0	1	-1	0	0	-1
Vizzina, Christopher	9	20	42	-22	0	20	-2.4
Totals	28	102	58	44	1	49	1.6

Passing	C-A-I	Yds	TD	Long	Sack
Pearman,Trent	3-5-0	28	0	11	1
Vizzina,Christopher	14-25-2	108	0	39	8
Totals	17-30-2	136	0	39	9

Receiving	No.	Yards	TD	Long	Tgt
Kelley,Misun	4	6	0	3	6
Sapp,Josh	3	60	0	39	4
Earle,Hampton	3	17	0	8	6
Adams Jr.,Keith	2	21	0	13	3
Byrd,Chase	2	17	0	10	3
Segars Jr.,Wise	1	6	0	6	1
Martinez,Tristan	1	6	0	6	1
Eziomume,David	1	0	0	0	1
Hanafin,Ronan	0	0	0	0	3
Dixon,Markus	0	0	0	0	1
Jackson,Zach	0	0	0	0	1
Totals	17	133	0	39	30

Punting	No.	Yds	Avg	Long	In20	ТВ
McCune,Will	1	36	36	36	0	0
Swanson,Aidan	3	139	46.3	61	0	0
Totals	1	175	/13 B	61	0	0

		Punt	1		Kicko	Int	ercep	t	
Returns	No	Yds	Lg	No	Yds	Lg	No	Yds	Lg
Feagin,Tavoy	0	0	0	0	0	0	1	44	44
Totals	0	0	0	0	0	0	1	44	44

Field goals	Qtr	Time	Dist	Result
Hauser,Nolan	1st	06:36	29 yards	GOOD
Hauser,Nolan	2nd	12:52	48 yards	GOOD

Kickoffs	No	. Ya	rds		Avg	ТВ	ОВ
Hauser,Nolan	4	25	9 yard:	5	64.8	3	0
All-purpose		Run	Rcv	KR	PR	IR/FR	Total
Sapp,Josh		0	60	0	0	0	60
Pearman,Trent		56	0	0	0	0	56
Feagin, Tavoy		0	0	0	0	44	44
Adams Jr.,Keith		0	21	0	0	0	21
Fumbles					No.		Lost

ORANGE

Kickoffs

Rushing	No.	Gain	Loss	Net	TD	Lg	Avg
Green,Jarvis	6	29	0	29	0	15	4.8
Streko,Peyton	7	28	4	24	1	13	3.4
Pearman,Trent	4	12	6	6	0	12	1.5
McNeal,Kevin	3	6	0	6	0	3	2
Rigby, Tristen	3	9	4	5	0	9	1.7
Klubnik,Cade	2	0	11	-11	0	0	-5.5
Totals	25	84	25	59	1	15	2.4

Passing	C-A-I	Yds	TD	Long	Sack
Klubnik,Cade	13-26-1	158	0	55	2
Pearman,Trent	10-13-0	113	1	17	1
Totals	23-39-1	271	1	55	3

Receiving	No.	Yards	TD	Long	Tgt
Williams, Antonio	5	62	0	19	7
Randall,Adam	4	85	0	55	7
Crosby,Jackson	4	34	0	15	8
Wesco Jr.,Bryant	3	26	1	15	5
Pope,Banks	2	27	0	15	2
Streko,Peyton	2	23	0	18	2
Patt-Henry,Olsen	2	11	0	8	5
Swinney, Clay	1	3	0	3	2
Totals	23	271	1	55	39

Punting	No.	Yds	Avg	Long	In20	ТВ
Smith,Jack	4	156	39	40	2	0
Totals	4	156	39.0	40	2	0

		Pun	t		Kickoff			Intercept		
Returns	No	Yds	Lg	No	Yds	Lg	No	Yds	Lg	
Lawson,Jahiem	0	0	0	0	0	0	1	0	0	
Anderson,Jamal	0	0	0	0	0	0	1	24	24	
Totals	0	0	0	0	0	0	2	24	24	

Field goals	Qtr	Time	Dist	Result
Gunn III,Robert	2nd	00:00	55 yards	MISSED
Gunn III,Robert	3rd	11:08	36 yards	GOOD
Gunn III,Robert	4th	11:10	37 yards	MISSED
Castner,Quinn	4th	01:29	28 yards	GOOD

Yards

Castner, Quinn	6	38	4 yard	S	64	5	0
All-purpose		Run	Rcv	KR	PR	IR/FR	Total
Randall,Adam		0	85	0	0	0	85
Williams, Antonio		0	62	0	0	0	62
Streko,Peyton		24	23	0	0	0	47
Crosby.Jackson		0	34	0	0	0	34

No.

Fumbles	No.	Lost



тв ов

Avg



Vizzina,Christopher

14 - 25 56% 108 yds 0TD 2INT 76.3RTG

	C-A	Yds		Context	Receiver	Stk
	0-1			2nd and 11 on WHI24 (Q1 15:00)	Hanafin,Ronan	
+	1-2	1		2nd and 17 on WHI34 (Q1 12:48)	Kelley,Misun	
+	2-3	8		2nd and 14 on ORA20 (Q1 09:14)	Earle,Hampton	
	2-4			3rd and 6 on ORA12 (Q1 09:14)	Hanafin,Ronan	
	2-5			1st and 10 on WHI25 (Q1 01:31)	Kelley,Misun	
	2-6		TD	2nd and 10 on WHI25 (Q1 01:31)		-2
+	3-7	10	1st	1st and 10 on WHI48 (Q1 01:16)	Sapp,Josh	
	3-8			1st and 10 on ORA42 (Q2 00:00)	Earle,Hampton	
+	4-9	13	1st	2nd and 10 on ORA42 (Q2 00:00)	Adams Jr.,Keith	
	4-10			2nd and 13 on ORA32 (Q2 00:00)	Earle,Hampton	
+	5-11	3		1st and 10 on WHI32 (Q2 02:52)	Kelley, Misun	
+	6-12	8		2nd and 13 on ORA50 (Q2 01:47)	Adams Jr.,Keith	
+	7-13	2		3rd and 5 on ORA42 (Q2 01:47)	Kelley,Misun	
	7-14			4th and 3 on ORA40 (Q2 00:24)	Adams Jr.,Keith	
+	8-15	6		1st and 10 on WHI25 (Q3 11:08)	Martinez, Tristan	
	8-16			2nd and 4 on WHI31 (Q3 11:08)	Jackson,Zach	
	8-17		DROP	3rd and 4 on WHI31 (Q3 11:08)	Dixon,Markus	
+	9-18	2		2nd and 14 on WHI32 (Q3 11:08)	Earle,Hampton	
+	10-19	39	1st	1st and 10 on WHI17 (Q3 06:18)	Sapp, Josh	
+	11-20	0		1st and 10 on ORA44 (Q3 06:18)	Kelley, Misun	
+	12-21	3		2nd and 11 on ORA30 (Q3 06:18)	Eziomume,David	
	12-22		INT	2nd and 8 on ORA11 (Q3 06:18)		
+	13-23	6		1st and 10 on WHI25 (Q4 01:29)	Segars Jr.,Wise	
	13-24			2nd and 4 on WHI31 (Q4 01:29)	Byrd,Chase	
+	14-25	7	1st	3rd and 4 on WHI31 (Q4 01:29)	Byrd,Chase	
				, - ,	•	

Sacked 8 times for 42 yards lost

Lost	Context
-8	3rd and 11 on WHI24 (Q1 15:00)
-7	1st and 10 on WHI41 (Q1 12:48)
-7	3rd and 16 on WHI35 (Q1 12:48)
-3	2nd and 8 on ORA28 (Q1 09:14)
-3	1st and 10 on ORA47 (Q2 01:47)
-4	1st and 10 on WHI36 (Q3 11:08)
-5	3rd and 12 on WHI34 (Q3 11:08)
-5	1st and 10 on WHI38 (Q4 01:29)

Pearman,Trent

3 - 5 60% 28 yds 0TD 0INT 107RTG

	C-A	Yds		Context	Receiver	Stk
+	1-1	15	1st	2nd and 5 on ORA48 (Q1 03:02)	Wesco Jr.,Bryant	
+	2-2	17	1st	1st and 10 on WHI37 (Q1 03:02)	Williams, Antonio	2
+	3-3	11	1st	1st and 10 on WHI20 (Q1 03:02)	Randall,Adam	3
+	4-4	9	TD	1st and 9 on WHI9 (Q1 03:02)	Wesco Jr.,Bryant	4
+	5-5	11	1st	2nd and 9 on WHI26 (Q2 05:42)	Sapp,Josh	5
+	6-6	10	1st	2nd and 6 on WHI41 (Q2 05:42)	Byrd,Chase	6
	6-7			1st and 10 on ORA35 (Q3 15:00)		
+	7-8	15	1st	2nd and 15 on ORA30 (Q3 15:00)	Crosby, Jackson	
+	8-9	2		1st and 10 on ORA45 (Q3 15:00)	Crosby, Jackson	
+	9-10	15	1st	1st and 10 on WHI44 (Q3 15:00)	Pope,Banks	2
	9-11			2nd and 12 on WHI19 (Q3 15:00)		

	C-A	Yds	Context	Receiver	Stk
	9-12		3rd and 12 on WHI19 (Q3 15:00)	Crosby, Jackson	
	9-13		2nd and 5 on WHI25 (Q4 11:10)	Hanafin,Ronan	-2
+	10-14	7	1st and 10 on WHI35 (Q4 11:10)	Earle,Hampton	
	10-15		3rd and 3 on WHI42 (Q4 11:10)	Sapp,Josh	
+	11-16	12	1st 1st and 10 on WHI43 (Q4 06:38)	Pope,Banks	
+	12-17	9	1st 3rd and 8 on WHI29 (Q4 06:38)	Crosby, Jackson	
	12-18		2nd and 8 on WHI18 (Q4 06:38)	Crosby, Jackson	
+	13-19	8	1st 3rd and 8 on WHI18 (Q4 06:38)	Crosby, Jackson	

Sacked 1 time for 5 yards lost

Lost	Context
-5	2nd and 8 on WHI19 (Q1 05:15)

Orange Quarterback Progression White vs. Orange (Final) 04/06/2024 at Clemson, South Carolina



Klubnik,Cade

13 - 26 50% 158 yds 0TD 1INT 93.4RTG

	C-A	Yds		Context	Receiver	Stk
	0-1			3rd and 13 on ORA20 (Q1 14:11)	Randall,Adam	
+	1-2	2		1st and 10 on ORA35 (Q1 10:39)	Williams, Antonio	
	1-3			2nd and 8 on ORA37 (Q1 10:39)	Wesco Jr.,Bryant	
+	2-4	19	1st	3rd and 8 on ORA37 (Q1 10:39)	Williams, Antonio	
	2-5		INT	1st and 10 on WHI44 (Q1 10:39)		
	2-6			3rd and 5 on ORA45 (Q1 06:36)	Williams, Antonio	-2
+	3-7	2		1st and 10 on ORA25 (Q2 12:52)	Wesco Jr.,Bryant	
+	5-8	12		2nd and 25 on ORA25 (Q2 12:52)	Williams, Antonio	
+	6-9	8		3rd and 13 on ORA37 (Q2 12:52)	Patt-Henry,Olsen	2
+	7-10	12	1st	2nd and 10 on WHI40 (Q2 12:52)	Randall,Adam	3
	7-11			1st and 10 on WHI28 (Q2 12:52)	Patt-Henry,Olsen	
	7-12			2nd and 12 on WHI16 (Q2 08:15)		
+	8-13	12	1st	3rd and 12 on WHI16 (Q2 08:15)	Williams, Antonio	
+	9-14	5		2nd and 6 on WHI6 (Q2 08:15)	Streko,Peyton	
+	10-15	3		1st and 10 on ORA25 (Q2 03:45)	Swinney,Clay	
	10-16			2nd and 7 on ORA28 (Q2 03:45)	Swinney,Clay	
	10-17		DROP	3rd and 7 on ORA28 (Q2 03:45)	Patt-Henry,Olsen	
+	11-18	7		1st and 10 on ORA40 (Q2 00:19)	Randall,Adam	
	11-19			2nd and 3 on ORA47 (Q2 00:17)	Patt-Henry,Olsen	
+	12-20	3		2nd and 4 on ORA41 (Q3 08:24)	Patt-Henry,Olsen	
+	13-21	55	1st	1st and 10 on ORA2 (Q3 01:30)	Randall,Adam	
	13-22			1st and 5 on WHI38 (Q4 00:00)	Randall,Adam	
+	14-23	18	1st	2nd and 5 on WHI38 (Q4 00:00)	Streko,Peyton	
	14-24			1st and 10 on WHI20 (Q4 00:00)	Wesco Jr.,Bryant	
	14-25			2nd and 10 on WHI20 (Q4 00:00)	Crosby, Jackson	
	14-26			3rd and 10 on WHI20 (Q4 00:00)	Crosby, Jackson	

Sacked 2 times for 11 yards lost

Lost	Context
-6	1st and 10 on ORA23 (Q1 14:11)
-5	1st and 10 on ORA40 (Q2 12:52)

Pearman, Trent

10 - 13 77% 113 yds 1TD 0INT 175.3RTG

	C-A	Yds		Context	Receiver	Stk
+	1-1	15	1st	2nd and 5 on ORA48 (Q1 03:02)	Wesco Jr.,Bryant	
+	2-2	17	1st	1st and 10 on WHI37 (Q1 03:02)	Williams, Antonio	2
+	3-3	11	1st	1st and 10 on WHI20 (Q1 03:02)	Randall,Adam	3
+	4-4	9	TD	1st and 9 on WHI9 (Q1 03:02)	Wesco Jr.,Bryant	4
+	5-5	11	1st	2nd and 9 on WHI26 (Q2 05:42)	Sapp,Josh	5
+	6-6	10	1st	2nd and 6 on WHI41 (Q2 05:42)	Byrd,Chase	6
	6-7			1st and 10 on ORA35 (Q3 15:00)		
+	7-8	15	1st	2nd and 15 on ORA30 (Q3 15:00)	Crosby, Jackson	
+	8-9	2		1st and 10 on ORA45 (Q3 15:00)	Crosby, Jackson	
+	9-10	15	1st	1st and 10 on WHI44 (Q3 15:00)	Pope,Banks	2
	9-11			2nd and 12 on WHI19 (Q3 15:00)		
	9-12			3rd and 12 on WHI19 (Q3 15:00)	Crosby, Jackson	
	9-13			2nd and 5 on WHI25 (Q4 11:10)	Hanafin,Ronan	-2
+	10-14	7		1st and 10 on WHI35 (Q4 11:10)	Earle, Hampton	
	10-15			3rd and 3 on WHI42 (Q4 11:10)	Sapp, Josh	
+	11-16	12	1st	1st and 10 on WHI43 (Q4 06:38)	Pope,Banks	

	C-A	Yds	Context	Receiver	Stk
+	12-17	9	1st 3rd and 8 on WHI29 (Q4 06:38)	Crosby, Jackson	
	12-18		2nd and 8 on WHI18 (Q4 06:38)	Crosby, Jackson	
+	13-19	8	1st 3rd and 8 on WHI18 (Q4 06:38)	Crosby, Jackson	

Sacked 1 time for 5 yards lost

Lost	Context
-5	2nd and 8 on WHI19 (Q1 05:15)

Defensive Statistics White vs. Orange (Final) 04/06/2024 at Clemson, South Carolina

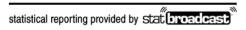


#	White	Solo	Ast	Total	Sacks-Yds	TFL-Yds	FF	FR-Yds	Int-Yds	BrUp	QBH
17	Woodaz,Wade	6	2	8	0.0-0	1.0-1	0	0-0	0-0	1	0
47	Brown,Sammy	6	2	8	1.0-6	1.0-6	0	0-0	0-0	0	0
30	Webb,Kylen	4	2	6	0.0-0	0.0-0	0	0-0	0-0	0	0
14	Billings,Rob	4	1	5	0.0-0	1.0-2	0	0-0	0-0	1	0
19	Capehart, DeMonte	3	1	4	1.0-5	2.0-7	0	0-0	0-0	0	0
44	Denhoff,Cade	2	2	4	0.0-0	2.0-4	0	0-0	0-0	1	1
3	Parker,T.J.	1	2	3	0.0-0	0.0-0	0	0-0	0-0	0	0
20	Terrell, Avieon	2	1	3	0.0-0	0.0-0	0	0-0	0-0	1	0
27	Dixon,Noah	1	2	3	0.0-0	0.0-0	0	0-0	0-0	1	0
6	Feagin,Tavoy	2	0	2	0.0-0	0.0-0	0	0-0	1-44	2	0
92	Matthews,Levi	2	0	2	0.0-0	0.0-0	0	0-0	0-0	0	0
7	Barnes,Khalil	1	0	1	0.0-0	0.0-0	0	0-0	0-0	0	0
8	Williams,Tre	1	0	1	0.0-0	0.0-0	0	0-0	0-0	0	0
35	Randall,Austin	0	1	1	0.0-0	0.0-0	0	0-0	0-0	0	0
37	Hendricks,Jacob	1	0	1	0.0-0	0.0-0	0	0-0	0-0	0	0
98	Kissayi,Adam	1	0	1	0.0-0	0.0-0	0	0-0	0-0	0	0
14	Pearman,Trent	0	0	0	0.0-0	0.0-0	0	0-0	0-0	0	0
81	Hauser,Nolan	0	0	0	0.0-0	0.0-0	0	0-0	0-0	0	0
93	Story,Caden	0	0	0	0.0-0	0.0-0	0	0-0	0-0	1	0
	Totals	37	16	53	2-11	7.0-20	0	0-0	1-44	8	1

BLOCKED KICKS: none.

# Orange	Solo	Ast	Total	Sacks-Yds	TFL-Yds	FF	FR-Yds	Int-Yds	BrUp	QBH
90 Green,Stephiylan	4	2	6	4.0-18	4.0-18	0	0-0	0-0	0	0
1 Strozier,Branden	4	1	5	0.0-0	0.0-0	0	0-0	0-0	0	0
99 Hoffler, A.J.	4	1	5	1.0-7	2.5-10	0	0-0	0-0	1	0
32 Anderson, Jamal	2	2	4	0.0-0	1.0-1	0	0-0	1-24	1	0
55 Page,Payton	3	1	4	0.0-0	0.5-2	0	0-0	0-0	0	0
2 Lewis, Shelton	3	0	3	0.0-0	0.0-0	0	0-0	0-0	1	0
24 Venables, Tyler	3	0	3	0.0-0	1.0-2	0	0-0	0-0	0	0
91 Patterson,Zaire	3	0	3	1.0-4	1.0-4	0	0-0	0-0	0	0
15 Lawson, Jahiem	2	0	2	1.0-7	2.0-10	0	0-0	1-0	0	0
22 Crayton,Dee	2	0	2	1.0-8	1.0-8	0	0-0	0-0	0	1
38 Nearn,Peter	2	0	2	0.0-0	0.0-0	0	0-0	0-0	0	0
50 Cothran,Fletcher	1	1	2	0.0-0	0.0-0	0	0-0	0-0	0	0
96 Scott,Jaheim	1	1	2	1.0-3	1.0-3	0	0-0	0-0	0	0
11 Patt-Henry,Olsen	1	0	1	0.0-0	0.0-0	0	0-0	0-0	0	0
18 Griffin,Kylon	1	0	1	0.0-0	0.0-0	0	0-0	0-0	0	0
46 Kabasele, Philippe	1	0	1	0.0-0	0.0-0	0	0-0	0-0	0	0
48 Smith,Walt	0	1	1	0.0-0	0.0-0	0	0-0	0-0	0	0
56 Morrissey,Reed	1	0	1	0.0-0	0.0-0	0	0-0	0-0	0	0
12 Wesco Jr.,Bryant	0	0	0	0.0-0	0.0-0	0	0-0	0-0	0	0
23 Streko,Peyton	0	0	0	0.0-0	0.0-0	0	0-0	0-0	0	0
36 Castner, Quinn	0	0	0	0.0-0	0.0-0	0	0-0	0-0	0	0
38 Gunn III,Robert	0	0	0	0.0-0	0.0-0	0	0-0	0-0	0	0
39 McAtee,Bubba	0	0	0	0.0-0	0.0-0	0	0-0	0-0	1	0
Totals	38	10	48	9-47	14.0-58	0	0-0	2-24	4	1

BLOCKED KICKS: none.





STARTERS

Pos	##	OFFENSE	Pos	##	DEFENSE
TE	5	Sapp,Josh	DE	3	Parker,T.J.
QB	14	Pearman,Trent	СВ	6	Feagin,Tavoy
WR	15	Hanafin,Ronan	DT	8	Williams,Tre
QB	17	Vizzina,Christopher	LB	17	Woodaz,Wade
WR	18	Kelley,Misun	DT	19	Capehart,DeMonte
RB	19	Adams Jr.,Keith	СВ	20	Terrell, Avieon
RB	24	Eziomume,David	LB	21	McCloud,Kobe
WR	27	Purkerson, Jack	LB	33	Batt,Griffin
WR	29	Byrd,Chase	СВ	35	Randall,Austin
RB	32	Segars Jr.,Wise	DE	44	Denhoff,Cade
OL	52	Thurmon,Elyjah	LB	47	Brown,Sammy

LB

DE

DL

DT

DE

57 McMaster, Chandler

92 Matthews,Levi

93 Story,Caden 97 Swygert,Patrick

98 Kissayi, Adam

Orange

Pos	##	OFFENSE	Pos	#
WR	0	Williams,Antonio	СВ	1
QB	2	Klubnik,Cade	СВ	2
WR	8	Randall,Adam	DE	1
TE	11	Patt-Henry,Olsen	LB	2
WR	12	Wesco Jr.,Bryant	LB	3
QB	14	Pearman,Trent	LB	4
RB	21	Green, Jarvis	LB	5
RB	23	Streko,Peyton	DT	5
RB	31	Rigby,Tristen	LB	5
RB	34	McNeal,Kevin	DT	G
WR	35	Flesch, Joseph	DE	g
TE	44	Pope,Banks	DT	ç
OL	50	Sadler,Collin	DE	ç
OL	53	Linthicum,Ryan		
OL	55	Sewell, Harris		
OL	62	Smith,Bryce		
OL	67	Brooks,Nathan		
OL	68	Boggs,Will		
OL	69	Judy,Sam		
OL	71	Leigh,Tristan		
OL	74	Tate,Marcus		
OL	78	Miller,Blake		
WR	82	Crosby, Jackson		
WR	85	Johnson,Charlie		
WR	88	Swinney,Clay		

Pos	##	DEFENSE
СВ	1	Strozier,Branden
СВ	2	Lewis, Shelton
DE	15	Lawson, Jahiem
LB	22	Crayton,Dee
LB	32	Anderson, Jamal
LB	46	Kabasele,Philippe
LB	50	Cothran,Fletcher
DT	55	Page,Payton
LB	56	Morrissey,Reed
DT	90	Green,Stephiylan
DE	91	Patterson,Zaire
DT	96	Scott,Jaheim
DE	99	Hoffler,A.J.

SUBSTITUTIONS

White: Orange:

DID NOT PLAY

White:

OL

OL

OL OL

OL

White

54 Reed,lan

55 Sewell, Harris

57 Hall, Jackson

72 Owens, Zack

75 Howard, Trent

76 Wade, Mason

79 Norris, Jake WR 83 Earle, Hampton TE 84 Dixon, Markus WR 86 Martinez, Tristan WR 88 Swinney, Clay WR 89 Jackson, Zach

59 Pennington, Dietrick

63 Cardone, Dominic

OL 65 Pendergrass, Chapman 70 Johnstone, Mason

3;9;10;22;25;26;29;45;64;

Orange:

0;5;6;7;9;10;12;16;16;25;34;51;56;56;77;11;



			Drive	e Started		Drive	e Ended	Co	Consumed		
Team	Qtr	Spot	Time	Obtained	Spot	Time	How lost	PI-Yds	TOP		
WHI	1st	WHI25	15:00	КО	WHI16	14:11	PUNT	39	00:49		
WHI	1st	WHI41	12:48	PUNT	WHI28	10:39	PUNT	313	02:09		
WHI	1st	ORA30	09:14	INT	ORA12	06:36	*FG	6 - 18	02:38		
WHI	1st	WHI17	05:15	PUNT	WHI16	03:02	PUNT	31	02:13		
WHI	1st	WHI25	01:31	KO	WHI25	01:16	INT	2 - 0	00:15		
WHI	1st	WHI25	01:16	KO	ORA31	12:52	*FG	9 - 44	03:24		
WHI	2nd	WHI25	05:42	KO	ORA0	03:45	*TD	5 - 75	01:57		
WHI	2nd	WHI32	02:52	PUNT	ORA40	00:19	DOWNS	6 - 28	02:33		
WHI	3rd	WHI25	11:08	KO	WHI29	08:24	PUNT	6 - 4	02:44		
WHI	3rd	WHI17	06:18	PUNT	ORA11	01:30	INT	6 - 72	04:48		
WHI	4th	WHI20	11:10	FGA	WHI43	06:38	DOWNS	7 - 23	04:32		
WHI	4th	WHI25	01:29	KO	WHI33	00:00	HALF	4 - 8	01:29		

	1st	2nd	3rd	4th	1st	2nd	
White	Qtr	Qtr	Qtr	Qtr	Half	Half	Total
Time of possession	09:20	06:38	07:32	06:01	15:58	13:33	29:31
3rd down conversions	0-4	0-2	0-2	2-3	0-6	2-5	2-11
4th down conversions	0-0	0-1	0-0	0-1	0-1	0-1	0-2

			Drive	e Started		Drive	Consumed		
Team	Qtr	Spot	Time	Obtained	Spot	Time	How lost	PI-Yds	TOP
ORA	1st	ORA23	14:11	PUNT	ORA20	12:48	PUNT	33	01:23
ORA	1st	ORA35	10:39	PUNT	WHI44	09:14	INT	4 - 21	01:25
ORA	1st	ORA25	06:36	KO	ORA45	05:15	PUNT	3 - 20	01:21
ORA	1st	ORA43	03:02	PUNT	WHI0	01:31	*TD	5 - 57	01:31
ORA	2nd	ORA25	12:52	KO	WHI0	05:42	*TD	15 - 75	07:10
ORA	2nd	ORA25	03:45	KO	ORA28	02:52	PUNT	3 - 3	00:53
ORA	2nd	ORA40	00:19	DOWNS	WHI38	00:00	FGA	4 - 22	00:19
ORA	3rd	ORA25	15:00	KO	WHI19	11:08	*FG	10 - 56	03:52
ORA	3rd	ORA35	08:24	PUNT	ORA44	06:18	PUNT	3 - 9	02:06
ORA	3rd	ORA2	01:30	INT	WHI20	11:10	FGA	7 - 78	05:20
ORA	4th	WHI43	06:38	DOWNS	WHI11	01:29	*FG	11 - 32	05:09

	1st	2nd	3rd	4th	1st	2nd	
Orange	Qtr	Qtr	Qtr	Qtr	Half	Half	Total
Time of possession	05:40	08:22	07:28	08:59	14:02	16:27	30:29
3rd down conversions	1-3	3-5	0-2	2-4	4-8	2-6	6-14
4th down conversions	0-0	0-0	0-0	0-0	0-0	0-0	0-0

Drive Chart (By Quarter) White vs. Orange (Final) 04/06/2024 at Clemson, South Carolina



			Deixo	Ctoutod		Duise	Coded	Can	
Team	Qtr	Spot	Drive Started Spot Time Obtained			Drive Ended Spot Time How lost			sumed TOP
								PI-Yds	
WHI	1st	WHI25	15:00	KO	WHI16	14:11	PUNT	39	00:49
ORA	1st	ORA23	14:11	PUNT	ORA20	12:48	PUNT	33	01:23
WHI	1st	WHI41	12:48	PUNT	WHI28	10:39	PUNT	313	02:09
ORA	1st	ORA35	10:39	PUNT	WHI44	09:14	INT	4 - 21	01:25
WHI	1st	ORA30	09:14	INT	ORA12	06:36	*FG	6 - 18	02:38
ORA	1st	ORA25	06:36	KO	ORA45	05:15	PUNT	3 - 20	01:21
WHI	1st	WHI17	05:15	PUNT	WHI16	03:02	PUNT	31	02:13
ORA	1st	ORA43	03:02	PUNT	WHI0	01:31	*TD	5 - 57	01:31
WHI	1st	WHI25	01:31	KO	WHI25	01:16	INT	2 - 0	00:15
WHI	1st	WHI25	01:16	KO	ORA31	12:52	*FG	9 - 44	03:24
ORA	2nd	ORA25	12:52	KO	WHI0	05:42	*TD	15 - 75	07:10
WHI	2nd	WHI25	05:42	КО	ORA0	03:45	*TD	5 - 75	01:57
ORA	2nd	ORA25	03:45	КО	ORA28	02:52	PUNT	3 - 3	00:53
WHI	2nd	WHI32	02:52	PUNT	ORA40	00:19	DOWNS	6 - 28	02:33
ORA	2nd	ORA40	00:19	DOWNS	WHI38	00:00	FGA	4 - 22	00:19
ORA	3rd	ORA25	15:00	КО	WHI19	11:08	*FG	10 - 56	03:52
WHI	3rd	WHI25	11:08	КО	WHI29	08:24	PUNT	6 - 4	02:44
ORA	3rd	ORA35	08:24	PUNT	ORA44	06:18	PUNT	3 - 9	02:06
WHI	3rd	WHI17	06:18	PUNT	ORA11	01:30	INT	6 - 72	04:48
ORA	3rd	ORA2	01:30	INT	WHI20	11:10	FGA	7 - 78	05:20
WHI	4th	WHI20	11:10	FGA	WHI43	06:38	DOWNS	7 - 23	04:32
ORA	4th	WHI43	06:38	DOWNS	WHI11	01:29	*FG	11 - 32	05:09
WHI	4th	WHI25	01:29	KO	WHI33	00:00	HALF	4 - 8	01:29

Play-by-Play Summary (1st quarter) White vs. Orange (Final) 04/06/2024 at Clemson, South Carolina



1-10	ORA35	Orange wins toss and defers; WHI will receive; ORA will defend East end-zone.

1-10 ORA35 Start of 1st quarter, clock 15:00.

Castner, Quinn kickoff 59 yards to the White06 fair catch by Kelley, Misun at White06.

White drive start at 15:00.

- 1-10 WHI25 No Huddle-Shotgun Kelley, Misun rush right for 1 yard loss to the White24 (Anderson, Jamal), out of bounds.
- 2-11 WHI24 No Huddle-Shotgun Vizzina, Christopher pass incomplete short right to Hanafin, Ronan.
- 3-11 WHI24 No Huddle-Shotgun Vizzina, Christopher sacked for loss of 8 yards to the White16 (Crayton, Dee).
- 4-19 WHI16 Swanson, Aidan punt 61 yards to the Orange23. [14:11]

Drive Summary: 3 plays, -9 yards, 00:49

Orange drive start at 14:11.

- 1-10 ORA23 No Huddle-Shotgun Klubnik, Cade sacked for loss of 6 yards to the Orange17 (Brown, Sammy).
- 2-16 ORA17 No Huddle-Shotgun Green, Jarvis rush middle for 3 yards gain to the Orange20 (Woodaz, Wade; Brown, Sammy).
- 3-13 ORA20 No Huddle-Shotgun Klubnik, Cade pass incomplete short middle to Randall, Adam broken up by Story, Caden.
- 4-13 ORA20 Smith, Jack punt 39 yards to the White41 fair catch by Kelley, Misun at White41. [12:48]

Drive Summary: 3 plays, -3 yards, 01:23

White drive start at 12:48.

- 1-10 WHI41 No Huddle-Shotgun Vizzina, Christopher sacked for loss of 7 yards to the White34 (Hoffler, A.J.).
- 2-17 WHI34 No Huddle-Shotgun Vizzina, Christopher pass complete short left to Kelley, Misun for 1 yard to the White35 (Hoffler, A.J.).
- 3-16 WHI35 No Huddle-Shotgun Vizzina, Christopher sacked for loss of 7 yards to the White28 (Lawson, Jahiem).
- 4-23 WHI28 Swanson, Aidan punt 37 yards to the Orange35 fair catch by Williams, Antonio at Orange35. [10:39]

Drive Summary: 3 plays, -13 yards, 02:09

Orange drive start at 10:39.

- 1-10 ORA35 No Huddle-Shotgun Klubnik,Cade pass complete short middle to Williams,Antonio for 2 yards to the Orange37 (Parker,T.J.; Capehart,DeMonte).
- 2-8 ORA37 No Huddle-Shotgun Klubnik, Cade pass incomplete deep left to Wesco Jr., Bryant broken up by Terrell, Avieon.
- 3-8 ORA37 No Huddle-Shotgun Klubnik,Cade pass complete short left to Williams,Antonio for 19 yards to the White44 (Billings,Rob), out of bounds, 1ST DOWN.
- 1-10 WHI44 No Huddle-Shotgun Klubnik,Cade pass intercepted by Feagin,Tavoy at White26 Feagin,Tavoy return 44 yards to the Orange30 (Patt-Henry,Olsen), out of bounds. [09:14]

Drive Summary: 4 plays, 21 yards, 01:25

White drive start at 09:14.

- 1-10 ORA30 No Huddle-Shotgun Adams Jr.,Keith rush middle for 2 yards gain to the Orange28 (Scott,Jaheim; Green,Stephiylan).
- 2-8 ORA28 No Huddle-Shotgun Vizzina, Christopher sacked for loss of 3 yards to the Orange31 (Scott, Jaheim).
- 3-11 ORA31 No Huddle-Shotgun Vizzina, Christopher pass incomplete short left to Earle, Hampton PENALTY Orange Pass Interference (Strozier, Branden) 15 yards from Orange31 to Orange16, 1ST DOWN. NO PLAY.
- 1-10 ORA16 No Huddle-Shotgun Adams Jr., Keith rush middle for 4 yards loss to the Orange20 (Hoffler, A.J.; Page, Payton).
- 2-14 ORA20 No Huddle-Shotgun Vizzina, Christopher pass complete short middle to Earle, Hampton for 8 yards to the Orange12 (Strozier, Branden).
- 3-6 ORA12 No Huddle-Shotgun Vizzina, Christopher pass incomplete short middle to Hanafin, Ronan broken up by Hoffler, A.J..
- 4-6 ORA12 Hauser,Nolan field goal attempt from 29 yards GOOD (H: Swinney,Clay, LS: Florenzo,Philip), clock 06:36.

WHITE 3, ORANGE 0

Drive Summary: 6 plays, 18 yards, 02:38

Orange drive start at 06:36.

1-10	ORA25	No Huddle-Shotgun Klubnik,Cade pass incomplete deep right to Williams,Antonio PENALTY White Pass Interference (Barnes,Khalil) 15 yards from Orange25 to Orange40, 1ST DOWN. NO PLAY.	E
1-10	ORA40	No Huddle-Shotgun Green, Jarvis rush middle for 4 yards gain to the Orange44 (Parker, T.J.).	
2-6	ORA44	No Huddle-Shotgun Green,Jarvis rush left for 1 yard gain to the Orange45 (Terrell,Avieon; Denhoff,Cade).	
3-5	ORA45	No Huddle-Shotgun Klubnik,Cade pass incomplete short right to Williams,Antonio broken up by Feagin,Tavoy.	
4-5	ORA45	Smith,Jack punt 38 yards to the White17 fair catch by Kelley,Misun at White17. [05:15]	
	_		

Drive Summary: 3 plays, 20 yards, 01:21

White drive start at 05:15.

1-10	WHI17	No Huddle-Shotgun Pearman, Trent rush middle for 2 yards gain to the White19 (Patterson, Zaire).
2-8	WHI19	No Huddle-Shotgun Pearman,Trent sacked for loss of 5 yards to the White14 (Green,Stephiylan).
3-13	WHI14	No Huddle-Shotgun Eziomume,David rush right for 2 yards gain to the White16 (Patterson,Zaire).
4-11	WHI16	Swanson,Aidan punt 41 yards to the Orange43 fair catch by Williams,Antonio at Orange43. [03:02]
Drive	Summary	3 nlavs -1 vards 02:13

Orange drive start at 03:02

Orani	je unive s	iait at 03.02.	
1-10	ORA43	No Huddle-Shotgun Streko, Peyton rush middle for 5 yards gain to the Orange48 (Woodaz, Wade).	
2-5	ORA48	No Huddle-Shotgun Pearman,Trent pass complete short middle to Wesco Jr.,Bryant for 15 yards to the White37 (Brown,Sammy), 1ST DOWN.	Р
1-10	WHI37	No Huddle-Shotgun Pearman,Trent pass complete short middle to Williams,Antonio for 17 yards to the White20 (Brown,Sammy), 1ST DOWN.	Р
1-10	WHI20	No Huddle-Shotgun Pearman,Trent pass complete short middle to Randall,Adam for 11 yards to the White09 (Billings,Rob), 1ST DOWN.	Р
1-9	WHI9	No Huddle-Shotgun Pearman,Trent pass complete short left to Wesco Jr.,Bryant for 9 yards to the White00 TOUCHDOWN, clock 01:31. [01:31]	
1-10	WHI3	Gunn III,Robert kick attempt good (H: Swinney,Clay, LS: Caspersen,Holden).	
		WHITE 3 ORANGE 7	

Drive Summary: 5 plays, 57 yards, 01:31

Castner, Quinn kickoff 65 yards to the White00, Touchback.

White drive start at 01:31.

1	-10	WHI25	No Huddle-Shotgun Vizzina,Christopher pass incomplete short right to Kelley,Misun QB hurried by Crayton,Dee.
2	-10	WHI25	No Huddle-Shotgun Vizzina,Christopher pass intercepted by Anderson,Jamal at White24 Anderson,Jamal
			return 24 yards to the White00, End Of Play TOUCHDOWN, clock 01:16. [01:16]
1.	-10	WHI3	Gunn III,Robert kick attempt good (H: Swinney,Clay, LS: Caspersen,Holden).

WHITE 3, ORANGE 14

Drive Summary: 2 plays, 0 yards, 00:15

Castner, Quinn kickoff 65 yards to the White00, Touchback.

White drive start at 01:16.

1-10	WHI25	No Huddle-Shotgun Adams Jr.,Keith rush middle for 3 yards gain to the White28 (Anderson,Jamal; Green,Stephiylan).	
2-7	WHI28	No Huddle-Shotgun Vizzina,Christopher rush middle for 20 yards gain to the White48 (Venables,Tyler), 1ST DOWN.	Р
1-10	WHI48	No Huddle-Shotgun Vizzina, Christopher pass complete short left to Sapp, Josh for 10 yards to the Orange42 (Griffin, Kylon), 1ST DOWN. [00:00]	Р

FINAL SCORE: WHITE 3, ORANGE 14

		Time	1st Downs		Conve	rsions					
Quarter Summary	Score	Poss	R	Ρ	X	Т	3rd	4th	Rushing	Passing	Penalties
White	3	09:20	1	1	1	3	0-4	0-0	126	3-7-1-19	1-15
Orange	14	05:40	0	4	1	5	1-3	0-0	5-7	6-10-1-73	1-15



			WHI	ORA			
	Score		3	14			
	FIRST DOWNS		3	5			
	RUSHES-YARDS (NET)		126	5-7			
	PASSING-YARDS (NET)		19	73			
	Passes Att-Comp-Int		7-3-1	10-6-1			
	TOTAL OFFENSE PLAYS-YARDS Fumble Returns-Yards		19-13 0-0	15-80 0-0			
	Punt Returns-Yards		0-0	0-0			
	Kickoff Returns-Yards		0-0	0-0			
	Interception Returns-Yards		1-44	1-24			
	Punts (Number-Avg)		3-46.3	2-38.5			
	Fumbles-Lost		0-0	0-0			
	Penalties-Yards		1-15	1-15			
	Possession Time		09:20	05:40			
	Third-Down Conversions Fourth-Down Conversions		0-4 0-0	1-3 0-0			
White		Orange					
Rushing	No. Gain Loss Net TD Avg Lg	Rushing	No.	Gain	Loss Net	TD A	va La
Pearman, Trent	No. Gain Loss Net TD Avg Lg 1 2 0 2 0 2 2	Green, Jarvis	3	8	Loss Net		vg Lg 2.7 4
Eziomume.David	1 2 0 2 0 2 2	Streko, Peyton	1	5	0 5		
Adams Jr.,Keith	3 5 -4 1 0 0.3 3	Pearman, Trent	$\bar{1}$	2	0 2		5 5 2 2
Kelley,Misun	1 0 -1 -1 0 -1						
						_	
Passing	C-A-I Yds TD Lg Sack	Passing		C-A-I	Yds TD		Sack
Vizzina, Christophe Pearman, Trent	3-8-1 -6 1 10 4 4-4-0 47 1 17 1	Klubnik,Cade		2-7-1 4-4-0	15 (47 1		1 1
realman, Hem	4-4-0 41 1 11 1	Pearman,Trent		4-4-0	47]	. 11	1
Receiving	No. Yards TD Tgt Lg	Receiving		No.	Yards	TD T	gt Lg
Kelley,Misun	1 1 0 2 1	Williams,Antonio		3	38	0	5 19
Sapp, Josh	1 10 0 1 10	Randall, Adam		1	11	0	2 11 3 15
Earle,Hampton	1 8 0 2 8	Wesco Jr.,Bryant		2	24	1	3 15
Punting	No. Yds Avg Lng In20 TB	Punting	No.	Yds	Avg Ln	g In2	0 TB
Swanson,Aidan	3 139 46.3 61 0 0	Smith,Jack	2	77		_	1 0
Punt Returns	No. Yards TD Lg	Punt Returns		No.	Yar	ds TD	Lg
Kick Returns	No. Yards TD Lq	Kick Returns		No.	Yar	ds TD	. la
NICK RETUITS	No. Yards TD Lg	NICK RETUITS		ivo.	Ιαι	us ID	Lg Lg
Tackles	UA-A Total Sacks TFL	Tackles		UA-A	Total	Sacks	TFL
Brown,Sammy	3-1 3.5 1.0 1.0	Hoffler,A.J.		2-1	2.5	1.0	2.0
Billings,Rob	2-0 2.0 0.0 0.0	Green,Stephiylan		1-2	2.0	1.0	1.0
Parker, T.J.	1-1 1.5 0.0 0.0	Patterson,Zaire		2-0	2.0	0.0	0.0
Woodaz,Wade Capehart,DeMonte	$\begin{array}{cccccccccccccccccccccccccccccccccccc$	Anderson,Jamal Scott,Jaheim		1-1 1-1	1.5 1.5	0.0 1.0	1.0 1.0
Terrell, Avieon	0-1 0.5 0.0 0.0	Strozier,Branden		1-0	1.0	0.0	0.0
Denhoff,Cade	0-1 0.5 0.0 0.0	Patt-Henry,Olsen		1-0	1.0	0.0	0.0
		Lawson,Jahiem		1-0	1.0	1.0	1.0
	0						
Qtr Time	Scoring Play					V-	
1st 06:36	WHI - Hauser, Nolan 29 yd FG , 6-18 02:38					3-	
1st 01:31	ORA - Wesco Jr., Bryant 9 yd TD PASS from Pearman, Tro	ent , 5-57 01:31				3-	
1st 01:16	ORA - Anderson, Jamal 0 yd TD ,					3-:	14



1-10	ORA42	Start of 2nd quarter, clock 15:00.	
1-10	ORA42	No Huddle-Shotgun Vizzina, Christopher pass incomplete short left to Earle, Hampton.	
2-10	ORA42	No Huddle-Shotgun Vizzina, Christopher pass complete short right to Adams Jr., Keith for 13 yards to the Orange29 (Page, Payton), out of bounds, 1ST DOWN.	Р
1-10	ORA29	No Huddle-Shotgun Adams Jr.,Keith rush middle for 3 yards loss to the Orange32 (Lawson,Jahiem).	
2-13	ORA32	No Huddle-Shotgun Vizzina,Christopher pass incomplete deep left to Earle,Hampton.	
3-13	ORA32	No Huddle-Shotgun Adams Jr.,Keith rush right for 1 yard gain to the Orange31 (Crayton,Dee).	
4-12	ORA31	Timeout White, clock 12:57. [12:57]	
4-12	ORA31	Hauser,Nolan field goal attempt from 48 yards GOOD (H: Swinney,Clay, LS: Florenzo,Philip), clock 12:52. [12:52]	

WHITE 6, ORANGE 14

Drive Summary: 9 plays, 44 yards, 03:24

Hauser, Nolan kickoff 65 yards to the Orange00, Touchback.

Orang	je drive s	tart at 12:52.	
1-10	ORA25	No Huddle-Shotgun Klubnik,Cade pass complete short right to Wesco Jr.,Bryant for 2 yards to the Orange27 (Woodaz,Wade).	
2-8	ORA27	No Huddle-Shotgun Streko, Peyton rush middle for 13 yards gain to the Orange40 (Webb, Kylen), 1ST DOWN.	Р
1-10	ORA40	No Huddle-Shotgun Klubnik,Cade sacked for loss of 5 yards to the Orange35 (Capehart,DeMonte).	
2-15	ORA35	No Huddle-Shotgun Klubnik,Cade pass complete short right to Randall,Adam for 9 yards to the Orange44 (Terrell,Avieon) PENALTY Orange Holding 10 yards from Orange35 to Orange25. NO PLAY.	
2-25	ORA25	No Huddle-Shotgun Klubnik,Cade pass complete short left to Williams,Antonio for 12 yards to the Orange37 (Barnes,Khalil), out of bounds.	
3-13	ORA37	No Huddle-Shotgun Klubnik,Cade pass complete short middle to Patt-Henry,Olsen for 8 yards to the Orange45 (Woodaz,Wade) PENALTY White Face Mask (Woodaz,Wade) 15 yards from Orange45 to White40, 1ST DOWN.	E
1-10	WHI40	No Huddle-Shotgun Streko,Peyton rush middle for 0 yards to the White40 (Kissayi,Adam).	
2-10	WHI40	No Huddle-Shotgun Klubnik,Cade pass complete short right to Randall,Adam for 12 yards to the White28 (Matthews,Levi), 1ST DOWN.	Р
1-10	WHI28	No Huddle-Shotgun Klubnik,Cade pass incomplete short right to Patt-Henry,Olsen broken up by Woodaz,Wade.	
2-10	WHI28	No Huddle-Shotgun Streko, Peyton rush middle for 9 yards gain to the White19 (Billings, Rob).	
3-1	WHI19	Timeout Orange, clock 08:15. [08:15]	
3-1	WHI19	PENALTY White Offside (Capehart,DeMonte) 5 yards from White19 to White14, 1ST DOWN. NO PLAY.	Е
1-10	WHI14	No Huddle-Shotgun Streko, Peyton rush left for 2 yards loss to the White16 (Denhoff, Cade).	
2-12	WHI16	No Huddle-Shotgun Klubnik,Cade pass incomplete short right.	
3-12	WHI16	No Huddle-Shotgun Klubnik,Cade pass complete short right to Williams,Antonio for 12 yards to the White04 (Woodaz,Wade), 1ST DOWN.	Р
1-4	WHI4	No Huddle Streko,Peyton rush middle for 2 yards loss to the White06 (Denhoff,Cade).	
2-6	WHI6	No Huddle-Shotgun Klubnik,Cade pass complete short right to Streko,Peyton for 5 yards to the White01 (Terrell,Avieon), out of bounds.	
3-1	WHI1	No Huddle-Shotgun Streko,Peyton rush middle for 1 yard gain to the White00 TOUCHDOWN, clock 05:42. [05:42]	
1-10	WHI3	Gunn III,Robert kick attempt good (H: Swinney,Clay, LS: Caspersen,Holden).	
		WHITE CODANCE 24	

WHITE 6, ORANGE 21

Drive Summary: 15 plays, 75 yards, 07:10

Castner, Quinn kickoff 65 yards to the White00, Touchback.

White	drive sta	art at 05:42.	
1-10	WHI25	No Huddle-Shotgun Eziomume, David rush middle for 1 yard gain to the White26 (Venables, Tyler).	
2-9	WHI26	No Huddle-Shotgun Pearman,Trent pass complete short middle to Sapp,Josh for 11 yards to the White37 (Nearn,Peter), 1ST DOWN.	Р
1-10	WHI37	No Huddle-Shotgun Eziomume,David rush middle for 4 yards gain to the White41 (Page,Payton).	
2-6	WHI41	No Huddle-Shotgun Pearman, Trent pass complete short right to Byrd, Chase for 10 yards to the Orange49 (Cothran, Fletcher), out of bounds, 1ST DOWN.	Р

O ORA3 Timeout White, clock 03:45. [03:45]

1-10 ORA3 Pearman, Trent pass attempt failed.

WHITE 12, ORANGE 21

Drive Summary: 5 plays, 75 yards, 01:57

Hauser, Nolan kickoff 64 yards to the Orange01 fair catch by Randall, Adam at Orange01.

Orange drive start at 03:45.

1-10

- 1-10 ORA25 No Huddle-Shotgun Klubnik,Cade pass complete short left to Swinney,Clay for 3 yards to the Orange28 (Woodaz,Wade).
- 2-7 ORA28 No Huddle-Shotgun Klubnik, Cade pass incomplete short middle to Swinney, Clay.
- 3-7 ORA28 No Huddle-Shotgun Klubnik, Cade pass incomplete short middle to Patt-Henry, Olsen.
- 4-7 ORA28 Smith, Jack punt 40 yards to the White32 fair catch by Byrd, Chase at White32. [02:52]

Drive Summary: 3 plays, 3 yards, 00:53

White drive start at 02:52.

1	10	WHI32	No Huddle-Shotgun Vizzina, Christopher pass complete short left to Kelley, Misun for 3 yards to the White35, End Of Play.	
2	2-7	WHI35	No Huddle-Shotgun Eziomume,David rush middle for 2 yards loss to the White33 (Venables,Tyler).	
3	3-9	WHI33	No Huddle-Shotgun Vizzina, Christopher pass intercepted by Anderson, Jamal at White48 Anderson, Jamal return 13 yards to the White35, End Of Play PENALTY Orange Offside (Lawson, Jahiem) 5 yards from White33 to White38. NO PLAY. [01:47]	
3	3-4	WHI38	No Huddle-Shotgun Vizzina, Christopher pass incomplete short right to Kelley, Misun PENALTY Orange Pass Interference (Nearn, Peter) 15 yards from White38 to Orange47, 1ST DOWN. NO PLAY.	Ε
1	-10	ORA47	No Huddle-Shotgun Vizzina, Christopher sacked for loss of 3 yards to the Orange50 (Green, Stephiylan).	
2	?-13	ORA50	No Huddle-Shotgun Vizzina, Christopher pass complete short right to Adams Jr., Keith for 8 yards to the Orange42 (Anderson, Jamal; Strozier, Branden).	
3	3-5	ORA42	No Huddle-Shotgun Vizzina, Christopher pass complete short left to Kelley, Misun for 2 yards to the Orange40 (Lewis, Shelton).	
4	-3	ORA40	Timeout White, clock 00:24. [00:24]	
4	-3	ORA40	No Huddle-Shotgun Vizzina,Christopher pass incomplete short left to Adams Jr.,Keith broken up by Lewis,Shelton. [00:19]	

Drive Summary: 6 plays, 28 yards, 02:33

Orange drive start at 00:19.

1-10	ORA40	No Huddle-Shotgun Klubnik,Cade pass complete short right to Randall,Adam for 7 yards to the Orange47 (Parker,T.J.; Billings,Rob).	
2-3	ORA47	Timeout Orange, clock 00:17. [00:17]	
2-3	ORA47	No Huddle-Shotgun Klubnik,Cade pass incomplete short middle to Patt-Henry,Olsen broken up by Billings,Rob.	
3-3	ORA47	No Huddle-Shotgun Green,Jarvis rush middle for 15 yards gain to the White38 (Webb,Kylen; Dixon,Noah), 1ST DOWN.	Р
1-10	WHI38	Timeout Orange, clock 00:04. [00:04]	
1-10	WHI38	Gunn III,Robert field goal attempt from 55 yards NO GOOD (H: Swinney,Clay, LS: Caspersen,Holden), clock 00:00. [00:00]	

Orange drive start at 00:00.

1-10 WHI38 End of game, clock 00:00. [00:00]

Drive Summary: 4 plays, 22 yards, 00:19

FINAL SCORE: WHITE 12, ORANGE 21

		Time	1st Downs Conver		rsions						
Quarter Summary	Score	Poss	R	Ρ	X	Т	3rd	4th	Rushing	Passing	Penalties
White	9	06:38	1	3	1	5	0-2	0-1	7-47	6-9-0-47	2-20
Orange	7	08:22	2	2	2	6	3-5	0-0	8-29	8-13-0-61	3-30



									14/11/	004				
		Score							WHI 12	ORA 21				
			DOWNS						8	11				
			IES-YARD	S (NET)					19-41	13-36				
			ING-YARD						66	134				
			s Att-Com						16-9-1	23-14-1				
			L OFFENS		S-YARDS				35-107	36-170				
			le Returns-						0-0	0-0				
			Returns-Ya f Returns-`						0-0 0-0	0-0 0-0				
			eption Retu		2				1-44	1-24				
			(Number-A		,				3-46.3	2-38.5				
			les-Lost	5)					0-0	0-0				
		Penalt	ties-Yards						3-35	4-45				
			ssion Time						15:58	14:02				
			Down Con						0-6	4-8				
		Fourtr	n-Down Co	nversions					0-1	0-0				
White								Orange						
Rushin	g	No.	Gain L	.oss Ne	et TD L	g A	vg	Rushing	No.	Gain	Loss N	Net 1	D Lg	Avg
	an,Trent	2	51	0 5			5.5	Green, Jarvis	4	23	0	23	0 15	5.8
	ıme,David	4	7				1.3	Streko,Peyton	7	28		24	1 13	3.4
	Jr.,Keith	5 1	6 0		1 0	3 -(0.2 -1	Pearman, Trent	2	51	0	51	1 49	25.5
Kelley,	VIISUII	1	U	-1 -	1 0		-1							
Danain	_		C A I	Vala	TD 1 ==	C -	ماد	Dessins		C A I	Vda	TD	1	Caale
Passin	ı g .,Christophe	or.	C-A-I 7-17-2	<u>Yds</u> 17	TD Lg 1 13	Sa	<u>ck</u> 5	<u>Passing</u> Klubnik,Cade		C-A-I 11-20-1	<u>Yds</u> 80	TD	Lg 19	Sack 2
	an,Trent	51	6-6-0	68	1 17		1	Pearman, Trent		6-6-0	68	1	17	1
	,						_					_		_
Receivi	ina		No.	Yds	TD 1	gt	La	Receiving		No	. Yd:	s T	D Tg	t La
Kelley,			3	6	0	5	Lg 3	Williams,Antonio		į	5 62	2	0 7	7 19
Sapp,J			2	21	0	2	11	Randall,Adam		4	4 39		0 5	5 12
	lampton		1	8	0 0	4	8	Wesco Jr.,Bryant		3	3 20	6	1 4	15
Adams	Jr.,Keith		2	21	U	3	13							
Punting	q	No.	. Yds	Avg	Lg Ir	20	тв	Punting	No.	Yds	Avg	Lg	In20	тв
Swans	on,Aidan	3	139	46.3	61	0	0	Smith,Jack	3	117	39.0	40	1	0
Punt R	eturns		No.	Ya	rds T	D	Lg	Punt Returns		No.	,	Yards	TD	Lg
Kick R	eturns		No.	Ya	rds T	D	Lg	Kick Returns		No.	•	Yards	TD	Lg
		_			<u>.</u> .	_								
Tackles	s z,Wade		JA-A 5-1	Total 5.5	Sack 0.		FL 0.0	Tackles Venables,Tyler		UA-A 3-0	Total 3.0		Sacks 0.0	1.0
Billings	z,vvaue Roh		3-1	3.5	0.		0.0	Green,Stephiylan		2-2	3.0		2.0	2.0
	Sammy		3-1	3.5	1.		1.0	Page,Payton		2-1	2.5	,	0.0	1.0
Terrell,			2-1	2.5	0.) C	0.0	Hoffler,A.J.		2-1	2.5	;	1.0	2.0
Denhof	f,Cade		2-1	2.5	0.0		2.0	Lawson, Jahiem		2-0	2.0		1.0	2.0
Parker,	ı.J. art,DeMont	۵	1-2 1-1	2.0 1.5	0. 1.		0.0 1.0	Crayton,Dee Anderson,Jamal		2-0 1-2	2.0 2.0		1.0 0.0	1.0 1.0
Webb,k		C	1-1	1.5	0.		0.0	Patterson,Zaire		2-0	2.0		0.0	0.0
Qtr	Time	Scoring Play											V-I	
1st	06:36	WHI - Hauser,Nol				_							3-0	
1st	01:31	ORA - Wesco Jr.,			ASS from	Pearr	nan,	rent , 5-57 01:31					3-7	
1st	01:16	ORA - Anderson,			4.00.04								3-1	
2nd	12:52	WHI - Hauser, Nol				07:40							6-1	
2nd	05:42	ORA - Streko,Pey											6-2	
2nd	03:45	WHI - Pearman,T	16111 49 y	אטוג	ып , э-/5	01.5							12-2	-1

White

Rushing Pearman,Trent Eziomume, David Adams Jr., Keith

Passing Vizzina,Christopher Pearman, Trent

Receiving

Punting

Punt Returns

Kick Returns

Tackles Woodaz,Wade Terrell, Avieon

Matthews, Levi

Qtr

2nd

2nd

2nd

Denhoff,Cade
Billings,Rob
Webb,Kylen
Barnes,Khalil
Capehart,DeMonte

Time

12:52

05:42

03:45

Kelley,Misun Sapp,Josh Earle,Hampton Adams Jr.,Keith



6-21

12-21

		WHI	ORA				
Score		9	7				
FIRST DOWNS		5	6				
RUSHES-YARDS (NET)		7-47	8-29				
PASSING-YARDS (NET)		47 9-6-0	61				
Passes Att-Comp-Int TOTAL OFFENSE PLAYS-YARDS		16-94	13-8-0 21-90				
Fumble Returns-Yards		0-0	0-0				
Punt Returns-Yards		0-0	0-0				
Kickoff Returns-Yards		0-0	0-0				
Interception Returns-Yards		0-0	0-0				
Punts (Number-Avg)		0-0	1-40.0				
Fumbles-Lost		0-0	0-0				
Penalties-Yards		2-20	3-30				
Possession Time		06:38	08:22				
Third-Down Conversions Fourth-Down Conversions		0-2 0-1	3-5 0-0				
1 durin-bown conversions		0-1	0-0				
	Orange						
No. Gain Loss Net TD Avg Lg	Rushing	No.	Gain	Loss I	Net T	D Av	g Lg
1 49 0 49 1 49 49	Green, Jarvis	1	15	0		0 1	
3 5 -2 3 0 1 4	Streko, Peyton	6	23	-4	19	1 3.2	
2 1 -3 -2 0 -1 1	Pearman, Trent	1	49	0	49	1 49	9 49
CAL Vda TD La Cook	Danaina		~ ^ ·	Vala	TD		Caale
C-A-I Yds TD Lg Sack er 4-9-1 23 0 13 1	Passing Klubnik,Cade		C-A-I 9-13-0	Yds 65		_g 12	Sack 1
er 4-9-1 23 0 13 1 2-2-0 21 0 11 0	Pearman, Trent		2-2-0	21		12 11	0
	r daman, rronc				Ü		Ü
No. Yards TD Tgt Lg	Receiving		No.	Yard	_		
2 5 0 3 3	Williams, Antonio		2	24			12
$\begin{array}{cccccccccccccccccccccccccccccccccccc$	Randall,Adam Wesco Jr.,Bryant		3 1	28	8 0 2 0		12 2
2 21 0 3 13	Wesco Ji., biyani		_	•	2 0		2
0 0 10							
No. Yds Avg Lng In20 TB	Punting	No.	Yds	Avg	Lng	In20	<u>TB</u>
	Smith,Jack	1	40	40.0	40	0	0
No. Yards TD Lg	Punt Returns		No.		Yards	TD	Lg
N V I I	10.15				, .		
No. Yards TD Lg	Kick Returns		No.		<u> ards</u>	TD	Lg
UA-A Total Sacks TFL	Tackles		UA-A	Total	S	acks	TFL
4-0 4.0 0.0 0.0	Venables,Tyler		2-0	2.0		0.0	1.0
2-0 2.0 0.0 0.0	Page,Payton		2-0			0.0	0.0
2-0 2.0 0.0 2.0	Lewis, Shelton		1-0			0.0	0.0
$egin{array}{cccccccccccccccccccccccccccccccccccc$	Lawson,Jahiem Crayton,Dee		1-0 1-0	1.0 1.0		0.0 0.0	1.0 0.0
1-0 1.0 0.0 0.0	Nearn,Peter		1-0			0.0	0.0
e 1-0 1.0 1.0 1.0	Cothran, Fletcher		1-0			0.0	0.0
1-0 1.0 0.0 0.0	Green,Stephiylan		1-0			1.0	1.0
Scoring Play						V-H	
WHI - Hauser, Nolan 48 yd FG , 9-44 03:24						6-14	
ORA - Streko Peyton 1 vd TD RUSH . 15-75 07:10						6-21	

ORA - Streko, Peyton 1 yd TD RUSH, 15-75 07:10

WHI - Pearman, Trent 49 yd TD RUSH, 5-75 01:57

Play-by-Play Summary (3rd quarter) White vs. Orange (Final) 04/06/2024 at Clemson, South Carolina



1-10	WHI35	ORA will receive; WHI will defend West end-zone.	
1-10	WHI35	Start of 3rd quarter, clock 15:00.	
		Hauser,Nolan kickoff 65 yards to the Orange00, Touchback.	
Orang	je drive s	tart at 15:00.	
1-10	ORA25	No Huddle-Shotgun Pearman,Trent pass incomplete deep left to Johnson,Charlie PENALTY White Holding (Randall,Austin) 10 yards from Orange25 to Orange35, 1ST DOWN. NO PLAY.	Е
1-10	ORA35	No Huddle-Shotgun Pearman, Trent pass incomplete deep right PENALTY Orange Intentional Grounding (Pearman, Trent).	
2-15	ORA30	No Huddle-Shotgun Pearman, Trent pass complete short right to Crosby, Jackson for 15 yards to the Orange45 (Hendricks, Jacob), 1ST DOWN.	Р
1-10	ORA45	No Huddle-Shotgun Pearman,Trent pass complete short middle to Crosby,Jackson for 2 yards to the Orange47 (Feagin,Tavoy).	
2-8	ORA47	No Huddle-Shotgun Rigby, Tristen rush left for 9 yards gain to the White44 (Dixon, Noah; Randall, Austin), 1ST	Р

WHITE 12, ORANGE 24

WHI44 No Huddle-Shotgun Pearman, Trent pass complete short middle to Pope, Banks for 15 yards to the White29

WHI29 No Huddle-Shotgun Pearman, Trent rush left for 12 yards gain to the White17 (Brown, Sammy), 1ST DOWN.

WHI19 No Huddle-Shotgun Pearman, Trent pass incomplete short right to Crosby, Jackson broken up by Denhoff, Cade.

WHI19 Gunn III,Robert field goal attempt from 36 yards GOOD (H: Swinney,Clay, LS: Caspersen,Holden), clock

WHI17 No Huddle-Shotgun Rigby, Tristen rush middle for 2 yards loss to the White19 (Capehart, DeMonte).

WHI19 No Huddle-Shotgun Pearman, Trent pass incomplete short right QB hurried by Denhoff, Cade.

Drive Summary: 10 plays, 56 yards, 03:52

11:08. [11:08]

DOWN.

(Brown, Sammy), 1ST DOWN.

1-10

1-10

1-10

2-12

3-12

4-12

Castner, Quinn kickoff 65 yards to the White00, Touchback.

White drive start at 11:08.

1-10	WHI25	No Huddle-Shotgun Vizzina,Christopher pass complete short to Martinez,Tristan for 6 yards to the White31 (Nearn,Peter).	
2-4	WHI31	No Huddle-Shotgun Vizzina,Christopher pass incomplete short left to Jackson,Zach.	
3-4	WHI31	No Huddle-Shotgun Vizzina,Christopher pass incomplete short middle to Dixon,Markus.	
4-4	WHI31	PENALTY Orange Illegal Formation 5 yards from White31 to White36, 1ST DOWN. NO PLAY.	Ε
1-10	WHI36	No Huddle-Shotgun Vizzina,Christopher sacked for loss of 4 yards to the White32 (Patterson,Zaire).	
2-14	WHI32	No Huddle-Shotgun Vizzina, Christopher pass complete short middle to Earle, Hampton for 2 yards to the White34 (Cothran, Fletcher; Smith, Walt).	
3-12	WHI34	No Huddle-Shotgun Vizzina,Christopher sacked for loss of 5 yards to the White29 (Green,Stephiylan).	
4-17	WHI29	McCune, Will punt 36 yards to the Orange35 fair catch by Swinney, Clay at Orange35. [08:24]	
Drive .	Summary	: 6 plays, 4 yards, 02:44	

Orange drive start at 08:24.

	,	······································
1-10	ORA35	No Huddle-Shotgun Green, Jarvis rush middle for 6 yards gain to the Orange41 (Webb, Kylen).
2-4	ORA41	No Huddle-Shotgun Klubnik,Cade pass complete short left to Patt-Henry,Olsen for 3 yards to the Orange44 (Webb,Kylen).
3-1	ORA44	No Huddle-Shotgun Green,Jarvis rush middle for 0 yards to the Orange44 (Terrell,Avieon).
4-1	ORA44	Smith,Jack punt 39 yards to the White17 fair catch by Byrd,Chase at White17. [06:18]

Drive Summary: 3 plays, 9 yards, 02:06

White drive start at 06:18.

1-10	WHI17	No Huddle-Shotgun Vizzina, Christopher pass complete deep right to Sapp, Josh for 39 yards to the Orange44, End Of Play, 1ST DOWN.	Р
1-10	ORA44	No Huddle-Shotgun Vizzina, Christopher pass complete short left to Kelley, Misun for 0 yards to the Orange44 (Strozier, Branden) PENALTY Orange Horse Collar Tackle (Strozier, Branden) 15 yards from Orange44 to Orange29, 1ST DOWN.	Е

1-10	DRA29 No Huddle-Shotgun Eziomume,David rush middle for 1 yard loss to the Orange30 (Hoffler,A.J.).								
2-11	ORA30 No Huddle-Shotgun Vizzina,Christopher pass complete short right to Eziomume,David for 3 yards to the Orange27 (Lewis,Shelton), out of bounds PENALTY Orange UNR: Unnecessary Roughness (Lewis,Shelton) 14 yards from Orange27 to Orange13, 1ST DOWN.	Ε							
1-10	ORA13 No Huddle-Shotgun Eziomume,David rush middle for 2 yards gain to the Orange11 (Hoffler,A.J.).								
2-8	ORA11 No Huddle-Shotgun Vizzina, Christopher pass intercepted by Lawson, Jahiem at Orange02, End Of Play. [01:30]								
Drive	Drive Summary: 6 plays, 72 yards, 04:48								

Orange drive start at 01:30.

1-10	ORA2	No Huddle-Shotgun Klubnik,Cade pass complete deep middle to Randall,Adam for 55 yards to the White43	Р
		(Webb,Kylen), 1ST DOWN.	

1-10 WHI43 PENALTY White Offside (Williams, Tre) 5 yards from White43 to White38. NO PLAY. [00:00]

1-10 WHI43 ORA ball on WHI38.

FINAL SCORE: WHITE 12, ORANGE 24

		Time	1	1st Downs		Conve	rsions				
Quarter Summary	Score	Poss	R	Р	Χ	Т	3rd	4th	Rushing	Passing	Penalties
White	0	07:32	0	1	3	4	0-2	0-0	48	5-8-1-50	2-15
Orange	3	07:28	2	3	1	6	0-2	0-0	6-20	5-7-0-90	4-34



3-14

6-14


6-21

12-21

12-24

	WHI	ORA
Score	12	24
FIRST DOWNS	12	17
RUSHES-YARDS (NET)	23-33	19-56
PASSING-YARDS (NET)	116	224
Passes Att-Comp-Int	24-14-2	30-19-1
TOTAL OFFENSE PLAYS-YARDS	47-149	49-280
Fumble Returns-Yards	0-0	0-0
Punt Returns-Yards	0-0	0-0
Kickoff Returns-Yards	0-0	0-0
Interception Returns-Yards	1-44	2-24
Punts (Number-Avg)	3-46.3	2-38.5
Fumbles-Lost	0-0	0-0
Penalties-Yards	5-50	8-79
Possession Time	23:30	21:30
Third-Down Conversions	0-8	4-10
Fourth-Down Conversions	0-1	0-0

		Fourth-Down Conversions		0-1	0-0							
White			Orange									
Rushin	α	No. Gain Loss Net TD Lg Avg	Rushing	No.	Gain I	Loss Net 1	ΓD Lg	Avg				
Pearma Eziomu	an,Trent ime,David Jr.,Keith	4 63 -5 58 1 49 14.5 6 9 -3 6 0 4 1 5 6 -7 -1 0 3 -0.2 1 0 -1 -1 0 -1	Green,Jarvis Streko,Peyton Pearman,Trent	6 7 4	29 28 63	0 29 -4 24 -5 58	0 15 1 13 1 49	4.8 3.4 14.5				
Passin	a	C-A-I Yds TD Lg Sack	Passing		C-A-I	Yds TD	Lg	Sack				
Vizzina	,Christophe an,Trent		Klubnik,Cade Pearman,Trent		13-22-1 9-13-0	138 0 100 1	55 17	2				
	Misun	No. Yds TD Tgt Lg 4 6 0 6 3 3 60 0 3 39 2 10 0 5 8 2 21 0 3 13	Receiving Williams,Antonio Randall,Adam Crosby,Jackson Wesco Jr.,Bryant		No. 5 5 2 3	62 94 17	D Tgt 0 7 0 6 0 3 1 4	19 55 15				
Punting	1	No. Yds Avg Lg In20 TB	Punting	No.	Yds	Avg Lg	In20	ТВ				
McCun Swanso	e,Will on,Aidan	1 36 36.0 36 0 0 3 139 46.3 61 0 0	Smith,Jack	4	156	39.0 40	2	0				
Punt R	eturns	No. Yards TD Lg	Punt Returns		No.	Yards	TD.	Lg				
Kick R	eturns	No. Yards TD Lg	Kick Returns		No.	Yards	TD	Lg				
Tackles		UA-A Total Sacks TFL	<u>Tackles</u>		UA-A		Sacks	TFL				
Brown, Webb,k Billings Terrell,	,Ŕob Avieon art,DeMonte f,Cade	5-1 5.5 0.0 0.0 5-1 5.5 1.0 1.0 4-1 4.5 0.0 0.0 3-1 3.5 0.0 0.0 3-1 3.5 0.0 0.0 2-1 2.5 1.0 2.0 2-1 2.5 0.0 2.0 1-2 2.0 0.0 0.0	Hoffler,A.J. Green,Stephiylan Venables,Tyler Patterson,Zaire Strozier,Branden Page,Payton Lewis,Shelton Lawson,Jahiem		4-1 3-2 3-0 3-0 2-1 2-1 2-0 2-0	4.5 4.0 3.0 3.0 2.5 2.5 2.0 2.0	1.0 3.0 0.0 1.0 0.0 0.0 0.0	3.0 3.0 1.0 1.0 0.0 1.0 0.0 2.0				
Qtr	Time	Scoring Play					V-F	1				
1st	06:36	WHI - Hauser,Nolan 29 yd FG , 6-18 02:38					3-0 3-7					
1st	01:31	ORA - Wesco Jr.,Bryant 9 yd TD PASS from Pearman,Trent , 5-57 01:31										



1st

2nd

2nd

2nd

3rd

01:16

12:52

05:42

03:45

11:08

ORA - Anderson, Jamal 0 yd TD , WHI - Hauser, Nolan 48 yd FG , 9-44 03:24

ORA - Streko, Peyton 1 yd TD RUSH, 15-75 07:10

WHI - Pearman, Trent 49 yd TD RUSH, 5-75 01:57

ORA - Gunn III,Robert 36 yd FG , 10-56 03:52

Score

FIRST DOWNS

RUSHES-YARDS (NET)

PASSING-YARDS (NET)

TOTAL OFFENSE PLAYS-YARDS

Passes Att-Comp-Int



WHI

0

4

4--8

50 8-5-1

12-42

ORA

3

6

6-20

90 7-5-0

13-110

Put Peturns-Yards		Fur	nble Return	s-Yards	O-17.11.				0-0	0-0					
Interception Returns-Yards		Pur	nt Returns-\	⁄ards					0-0	0-0					
Punis Charles Punis Charles Punis Punis Punis Charles Punis Punis		Kic	koff Returns	s-Yards					0-0	0-0					
Fumbles-Lost		Inte	erception Re	eturns-Yard	ds				0-0	1-0					
Penallies-Yards Penallies-Yards Penallies-Yards Possession				r-Avg)					1-36.0	1-39.0					
Possession Time															
Mile															
Pourth-Down Conversions															
No. Sain Loss Net TD Avg Lg Rushing No. Gain Loss Net TD Avg Lg Green,Jarvis 2 6 0 6 0 3 6															
Rushing No. Gain Loss Net TD Avg Lg Ezimman, Trent 2 12 -5 7 0 3.5 12 Green, Jarvis 2 6 0 6 0 3 6 6 0 6 6 6 6 6 6 6		Fot	arth-Down C	conversion	S				0-0	0-0					
Pearman,Trent	White							Orange							
Passing	Rushing	No.	Gain		let TI	D Av	g Lg		No.	Gain	Loss	Net	TD	Avg	Lg
Passing		2	12						2					3	6
Vizzina,Christopher 5-7-1 41 0 39 2 Klubnik,Cade 2-2-0 58 0 55 0 Pearman,Trent 3-7-0 32 0 15 0 Pearman,Trent 3-7-0 32 0 15 0 Receiving	Eziomume,David	2	2	-1	1	0 0.	5 2	Pearman,Trent	2	12	-5	7	0	3.5	12
Vizzina,Christopher 5-7-1 41 0 39 2 Klubnik,Cade 2-2-0 58 0 55 0 Pearman,Trent 3-7-0 32 0 15 0 Pearman,Trent 3-7-0 32 0 15 0 Receiving	Passing		C-A-	l Yds	TD	Lq	Sack	Passing		C-A-I	Yds	TD	Lq	9	Sack
Receiving No. Yards TD Tgt Lg Receiving No. Yards TD Tgt Lg Reliew, Misun 1 0 0 1 0 Randall, Adam 1 55 0 1 55 55 55 55	Vizzina, Christopher		5-7-1		0		2			2-2-0			55		
Relley,Misun	Pearman,Trent		3-7-0	32	0	15	0	Pearman,Trent		3-7-0	32	0	15		0
Relley,Misun	Receiving		No.	Yards	TD	Tat	La	Receiving		No.	Yar	ds 1	ΓD	Tat	La
Sapp, Josh Earle, Hampton 1 39 0 1 39 Crosby, Jackson 2 17 0 3 15 Punting No. Yds Avg Lng In20 TB Punting No. Yds Avg Lng In20 TB McCune, Will 1 36 36.0 36 0 0 Smith, Jack 1 39 39.0 39 1 0 Punt Returns No. Yards TD Lg Punt Returns No. Yards TD Lg Kick Returns No. Yards TD Lg Kick Returns No. Yards TD Lg Kick Returns No. Yards TD Lg Kick Returns No. Yards TD Lg Webb, Kylen 3-0 3.0 0.0 0.0 Hoffler, A.J. 2-0 2.0 0.0 0.0 Brown, Sammy 2-0 2.0 0.0 0.0							0								<u> 55</u>
Punting No. Yds Avg Lng In20 TB Punting No. Yds Avg Lng In20 TB Smith, Jack 1 39 39.0 39 1 0 1 0 0 0 0 0 0 0			1	39	0	1	39			2			0		
McCune,Will 1 36 36.0 36 0 0 Smith,Jack 1 39 39.0 39 1 0	Earle, Hampton		1	2	0	1	2								
McCune,Will 1 36 36.0 36 0 0 Smith,Jack 1 39 39.0 39 1 0	Punting	No.		Avg	Lng	In20	ТВ		No.			Lng	<u> </u>	n20	ТВ
Kick Returns No. Yards TD Lg Kick Returns No. Yards TD Lg Tackles UA-A Total Sacks TFL Tackles UA-A Total Sacks TFL Webb,Kylen 3-0 3.0 0.0 0.0 Hoffler,A.J. 2-0 2.0 0.0 1.0 Brown,Sammy 2-0 2.0 0.0 0.0 Strozier,Branden 1-0 1.0 0.0 0.0 Feagin,Tavoy 1-0 1.0 0.0 0.0 Lewis,Shelton 1-0 1.0 0.0 0.0 Capehart,DeMonte 1-0 1.0 0.0 1.0 Nearn,Peter 1-0 1.0 0.0 0.0 Terrell,Avieon 1-0 1.0 0.0 0.0 Green,Stephiylan 1-0 1.0 1.0 1.0 Hendricks,Jacob 1-0 1.0 0.0 0.0 Patterson,Zaire 1-0 1.0 1.0 1.0 Dixon,Noah 0-	McCune,Will	1	36	36.0	36	0	0	Smith, Jack	1	39	39.0	39		1	0
Tackles UA-A Total Sacks TFL Tackles UA-A Total Sacks TFL Webb, Kylen 3-0 3.0 0.0 0.0 Hoffler, A.J. 2-0 2.0 0.0 1.0 Brown, Sammy 2-0 2.0 0.0 0.0 Strozier, Branden 1-0 1.0 0.0 0.0 Feagin, Tavoy 1-0 1.0 0.0 0.0 Lewis, Shelton 1-0 1.0 0.0 0.0 Capehart, DeMonte 1-0 1.0 0.0 1.0 Nearn, Peter 1-0 1.0 0.0 0.0 Terrell, Avieon 1-0 1.0 0.0 0.0 Green, Stephiylan 1-0 1.0 1.0 1.0 Hendricks, Jacob 1-0 1.0 0.0 0.0 Patterson, Zaire 1-0 1.0 1.0 1.0 Dixon, Noah 0-1 0.5 0.0 0.0 Smith, Walt 0-1 0.5 0.0 0.0 Randall, Austin	Punt Returns		No.	Ya	ards	TD	Lg	Punt Returns		No		Yard	<u>s</u>	TD	Lg
Webb,Kylen 3-0 3.0 0.0 0.0 Hoffler,A.J. 2-0 2.0 0.0 1.0 Brown,Sammy 2-0 2.0 0.0 0.0 Strozier,Branden 1-0 1.0 0.0 0.0 Feagin,Tavoy 1-0 1.0 0.0 0.0 Lewis,Shelton 1-0 1.0 0.0 0.0 Capehart,DeMonte 1-0 1.0 0.0 1.0 Nearn,Peter 1-0 1.0 0.0 0.0 Terrell,Avieon 1-0 1.0 0.0 0.0 Green,Stephiylan 1-0 1.0 1.0 1.0 Hendricks,Jacob 1-0 1.0 0.0 0.0 Patterson,Zaire 1-0 1.0 1.0 1.0 Dixon,Noah 0-1 0.5 0.0 0.0 Smith,Walt 0-1 0.5 0.0 0.0 Randall,Austin 0-1 0.5 0.0 0.0 Cothran,Fletcher 0-1 0.5 0.0 0.0	Kick Returns		No.	Yá	ards	TD	Lg	Kick Returns		No.		Yard	s ·	TD	Lg
Webb,Kylen 3-0 3.0 0.0 0.0 Hoffler,A.J. 2-0 2.0 0.0 1.0 Brown,Sammy 2-0 2.0 0.0 0.0 Strozier,Branden 1-0 1.0 0.0 0.0 Feagin,Tavoy 1-0 1.0 0.0 0.0 Lewis,Shelton 1-0 1.0 0.0 0.0 Capehart,DeMonte 1-0 1.0 0.0 1.0 Nearn,Peter 1-0 1.0 0.0 0.0 Terrell,Avieon 1-0 1.0 0.0 0.0 Green,Stephiylan 1-0 1.0 1.0 1.0 Hendricks,Jacob 1-0 1.0 0.0 0.0 Patterson,Zaire 1-0 1.0 1.0 1.0 Dixon,Noah 0-1 0.5 0.0 0.0 Smith,Walt 0-1 0.5 0.0 0.0 Randall,Austin 0-1 0.5 0.0 0.0 Cothran,Fletcher 0-1 0.5 0.0 0.0															
Brown, Sammy 2-0 2.0 0.0 0.0 Strozier, Branden 1-0 1.0 0.0 0.0 Feagin, Tavoy 1-0 1.0 0.0 0.0 Lewis, Shelton 1-0 1.0 0.0 0.0 Capehart, DeMonte 1-0 1.0 0.0 1.0 Nearn, Peter 1-0 1.0 0.0 0.0 Terrell, Avieon 1-0 1.0 0.0 0.0 Green, Stephiylan 1-0 1.0 1.0 1.0 Hendricks, Jacob 1-0 1.0 0.0 0.0 Patterson, Zaire 1-0 1.0 1.0 1.0 Dixon, Noah 0-1 0.5 0.0 0.0 Smith, Walt 0-1 0.5 0.0 0.0 Randall, Austin 0-1 0.5 0.0 0.0 Cothran, Fletcher 0-1 0.5 0.0 0.0					S										
Feagin, Tavoy 1-0 1.0 0.0 0.0 Lewis, Shelton 1-0 1.0 0.0 0.0 Capehart, DeMonte 1-0 1.0 0.0 1.0 Nearn, Peter 1-0 1.0 0.0 0.0 Terrell, Avieon 1-0 1.0 0.0 0.0 Green, Stephiylan 1-0 1.0 1.0 1.0 Hendricks, Jacob 1-0 1.0 0.0 0.0 Patterson, Zaire 1-0 1.0 1.0 1.0 Dixon, Noah 0-1 0.5 0.0 0.0 Smith, Walt 0-1 0.5 0.0 0.0 Randall, Austin 0-1 0.5 0.0 0.0 Cothran, Fletcher 0-1 0.5 0.0 0.0													-		
Capehart, DéMonte 1-0 1.0 0.0 1.0 Nearn, Peter 1-0 1.0 0.0 0.0 Terrell, Avieon 1-0 1.0 0.0 0.0 Green, Stephiylan 1-0 1.0 1.0 1.0 Hendricks, Jacob 1-0 1.0 0.0 0.0 Patterson, Zaire 1-0 1.0 1.0 1.0 Dixon, Noah 0-1 0.5 0.0 0.0 Smith, Walt 0-1 0.5 0.0 0.0 Randall, Austin 0-1 0.5 0.0 0.0 Cothran, Fletcher 0-1 0.5 0.0 0.0															
Terrell, Avieon 1-0 1.0 0.0 0.0 Green, Stephiylan 1-0 1.0 1.0 1.0 Hendricks, Jacob 1-0 1.0 0.0 0.0 Patterson, Zaire 1-0 1.0 1.0 1.0 Dixon, Noah 0-1 0.5 0.0 0.0 Smith, Walt 0-1 0.5 0.0 0.0 Randall, Austin 0-1 0.5 0.0 0.0 Cothran, Fletcher 0-1 0.5 0.0 0.0															
Hendricks, Jacob								Green Stenhivlan							
Dixon,Noah 0-1 0.5 0.0 0.0 Smith,Walt 0-1 0.5 0.0 0.0 Randall,Austin 0-1 0.5 0.0 0.0 Cothran,Fletcher 0-1 0.5 0.0 0.0 Qtr Time Scoring Play V-H								Patterson.Zaire							
Randall, Austin 0-1 0.5 0.0 0.0 Cothran, Fletcher 0-1 0.5 0.0 0.0 Qtr Time Scoring Play V-H	Dixon,Noah														
	Otr Time	Scoring Play												V-H	
		<u> </u>	,Robert 36	yd FG , :	10-56 (03:52									1

Play-by-Play Summary (4th quarter) White vs. Orange (Final) 04/06/2024 at Clemson, South Carolina



1-5	WHI38	Start of 4th quarter, clock 15:00.	
1-5	WHI38	No Huddle-Shotgun Klubnik,Cade pass incomplete short left to Randall,Adam.	
2-5	WHI38	No Huddle-Shotgun Klubnik,Cade pass complete short left to Streko,Peyton for 18 yards to the White20 (Feagin,Tavoy), 1ST DOWN.	Р
1-10	WHI20	No Huddle-Shotgun Klubnik,Cade pass incomplete short left to Wesco Jr.,Bryant.	
2-10	WHI20	No Huddle-Shotgun Klubnik,Cade pass incomplete short left to Crosby,Jackson broken up by Feagin,Tavoy.	
3-10	WHI20	No Huddle-Shotgun Klubnik,Cade pass incomplete short right to Crosby,Jackson.	
4-10	WHI20	Gunn III,Robert field goal attempt from 37 yards NO GOOD (H: Swinney,Clay, LS: Caspersen,Holden), clock 11:10.	

Drive Summary: 7 plays, 78 yards, 05:20

White drive start at 11:10.

1-10	WHI20	No Huddle-Shotgun Eziomume, David rush middle for 5 yards gain to the White25 (Morrissey, Reed).	
2-5	WHI25	No Huddle-Shotgun Pearman,Trent pass incomplete short middle to Hanafin,Ronan broken up by McAtee,Bubba.	
3-5	WHI25	No Huddle-Shotgun Pearman,Trent rush middle for 10 yards gain to the White35 (Anderson,Jamal), 1ST DOWN.	Р
1-10	WHI35	No Huddle-Shotgun Pearman, Trent pass complete short left to Earle, Hampton for 7 yards to the White42 (Lewis, Shelton).	
2-3	WHI42	No Huddle-Shotgun Eziomume,David rush middle for 0 yards to the White42 (Page,Payton).	
3-3	WHI42	No Huddle-Shotgun Pearman,Trent pass incomplete short middle to Sapp,Josh broken up by Anderson,Jamal.	
4-3	WHI42	No Huddle-Shotgun Adams Jr.,Keith rush right for 1 yard gain to the White43 (Strozier,Branden). [06:38]	

Drive Summary: 7 plays, 23 yards, 04:32

Orange drive start at 06:38.

		WHITE 12. ORANGE 27	
4-11	WHI11	Castner,Quinn field goal attempt from 28 yards GOOD (H: Swinney,Clay, LS: Caspersen,Holden), clock 01:29. [01:29]	
4-11	WHI11	Timeout White, clock 01:29. [01:29]	
3-12	WHI12	No Huddle-Shotgun McNeal,Kevin rush middle for 1 yard gain to the White11 (Capehart,DeMonte).	
3-12	WHI12	Timeout White, clock 01:40. [01:40]	
2-12	WHI12	No Huddle-Shotgun Pearman,Trent rush middle for 0 yards to the White12 (Matthews,Levi).	
1-10	WHI10	No Huddle-Shotgun Rigby, Tristen rush middle for 2 yards loss to the White12 (Billings, Rob).	
3-8	WHI18	No Huddle-Shotgun Pearman,Trent pass complete short middle to Crosby,Jackson for 8 yards to the White10 (Dixon,Noah), 1ST DOWN.	Р
2-8	WHI18	No Huddle-Shotgun Pearman,Trent pass incomplete short left to Crosby,Jackson broken up by Dixon,Noah.	
1-10	WHI20	No Huddle-Shotgun McNeal,Kevin rush middle for 2 yards gain to the White18 (Woodaz,Wade; Denhoff,Cade).	
3-8	WHI29	No Huddle-Shotgun Pearman,Trent pass complete short right to Crosby,Jackson for 9 yards to the White20 (Brown,Sammy), 1ST DOWN.	Р
2-7	WHI28	No Huddle-Shotgun Pearman,Trent rush middle for 1 yard loss to the White29 (Woodaz,Wade).	
1-10	WHI31	No Huddle-Shotgun McNeal,Kevin rush middle for 3 yards gain to the White28 (Williams,Tre).	
1-10	WHI43	No Huddle-Shotgun Pearman,Trent pass complete short right to Pope,Banks for 12 yards to the White31 (Webb,Kylen; Brown,Sammy), 1ST DOWN.	Р

Drive Summary: 11 plays, 32 yards, 05:09

Castner, Quinn kickoff 65 yards to the White00, Touchback.

White drive start at 01:29.

1-10	WHI25	No Huddle-Shotgun Vizzina, Christopher pass complete short right to Segars Jr., Wise for 6 yards to the White31 (Strozier, Branden).	
2-4	WHI31	No Huddle-Shotgun Vizzina, Christopher pass incomplete short right to Byrd, Chase.	
3-4	WHI31	No Huddle-Shotgun Vizzina, Christopher pass complete short right to Byrd, Chase for 7 yards to the White38 (Kabasele, Philippe), 1ST DOWN.	Р
1-10	WHI38	No Huddle-Shotgun Vizzina, Christopher sacked for loss of 5 yards to the White33 (Green, Stephiylan). [00:00]	
2-15	WHI33	End of game, clock 00:00. [00:00]	

Drive Summary: 4 plays, 8 yards, 01:29

FINAL SCORE: WHITE 12, ORANGE 27

		Time	1:	st D	own	s	Conve	rsions			
Quarter Summary	Score	Poss	R	Ρ	Χ	Т	3rd	4th	Rushing	Passing	Penalties
White	0	06:01	1	1	0	2	2-3	0-1	5-11	3-6-0-20	0-0
Orange	3	08:59	0	4	0	4	2-4	0-0	6-3	4-9-0-47	0-0

Score

FIRST DOWNS

RUSHES-YARDS (NET)
PASSING-YARDS (NET)
Passes Att-Comp-Int

Fumble Returns-Yards

TOTAL OFFENSE PLAYS-YARDS



WHI

5-11

20 6-3-0

11-31

0-0

0

2

ORA

3

4

6-3 47

9-4-0

15-50

0-0

	Punt Returns-Yai	ds				0-0	0-0			
	Kickoff Returns-Y	'ards				0-0	0-0			
	Interception Retu	ırns-Yards				0-0	0-0			
	Punts (Number-A	wg)				0-0	0-0			
	Fumbles-Lost					0-0	0-0			
	Penalties-Yards					0-0	0-0			
	Possession Time					06:01	08:59			
	Third-Down Conv					2-3	2-4			
	Fourth-Down Cor	nversions				0-1	0-0			
White					Orange					
Rushing			TD Av		Rushing	No.	Gain	Loss Net		Avg Lg
Pearman, Trent	3 10	-1 9 0 5	0	3 10	Pearman, Trent	3	10	-1 9 0 6	0	3 10
Eziomume,David Adams Jr.,Keith	2 5 1 1	0 5 0 1	0 2. 0	5 5 1 1	McNeal,Kevin	3	6	0 6	0	2 3
Audins Jr., Keitii	1 1	0 1	U	1 1						
Desains	C A I	Vda Ti	D la	Cook	Dogging		C A I	Vdo TD	۱	Cook
Passing Vizzina, Christopher	C-A-I 2-3-0	Yds TI	D Lg 0 7	Sack 1	Passing Klubnik,Cade		C-A-I 1-5-0	Yds TD 18 (Sack 0
Pearman, Trent	4-7-0		0 12	Ō	Pearman, Trent		4-7-0	36		0
. January 11 July				Ū	. Garrian, r. Grit					· ·
Receiving	No.	Yards 1	TD Tgt	Lg	Receiving		No.	Yards	TD 1	Γgt Lg
Sapp, Josh	0	0	0 1		Randall,Adam		0	0	0	1
Earle, Hampton	1	7	0 1		Crosby,Jackson		2	17	0	5 9
					Wesco Jr.,Bryant		0	0	0	1
Punting No.	Yds Avg	Lng	In20	TB	Punting	No.	Yds A	vg Lng	In2	20 TB
Punt Returns	No.	Yard	ls TD	Lg	Punt Returns		No.	Yar	ds T	D Lg
Kick Returns	No.	Yard	ls TD	Lg	Kick Returns		No.	Yar	ds T	D Lg
Tackles	UA-A	Total	Sacks	TFL	Tackles		UA-A	Total	Sack	s TFL
Woodaz,Wade	1-1	1.5	0.0	1.0	Strozier,Branden		2-0		0.0	
Brown, Sammy	1-1	1.5	0.0	0.0	Lewis,Shelton		1-0		0.0	
Feagin, Tavoy	1-0	1.0	0.0	0.0	Anderson, Jamal		1-0		0.0	
Williams,Tre Billings,Rob	1-0 1-0	1.0 1.0	0.0 0.0	0.0 1.0	Kabasele,Philippe Page,Payton		1-0 1-0		0.0 0.0	
Capehart, DeMonte	1-0 1-0	1.0	0.0	0.0	Morrissey,Reed		1-0		0.0	
Dixon, Noah	1-0	1.0	0.0	0.0	Green,Stephiylan		1-0		1.0	
Matthews,Levi	1-0	1.0	0.0	0.0	O. Con, Ctopin, Idii		10	1.0		1.0
Qtr Time Scoring	Play								•	√- H
4th 01:29 ORA - C	astner,Quinn 28 yd	FG , 11-3	32 05:09						1:	2-27

White Explosive Plays White vs. Orange (Final) 04/06/2024 at Clemson, South Carolina



White

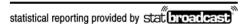
Passing Plays Gain of 15+ 1 Plays for 39 total yards (61% of total passing yards)

Yds	Qtr	Context/Play	
39	3	1st and 10 on WHI17	
	No Hud	Idle-Shotgun Vizzina,Christopher pass complete deep right to Sapp,Josh for 39 yards to the Orange44, End Of Play, 1ST DOWN.	

Rushing Plays Gain of 10+ 3 Plays for 79 total yards (180% of total rushing yards)

Yds	Qtr	Context/Play
49	2	1st and 10 on ORA49
	(03:45)	No Huddle-Shotgun Pearman,Trent rush middle for 49 yards gain to the Orange00 TOUCHDOWN, clock 03:45, 1ST DOWN.
20	1	2nd and 7 on WHI28
	No Hudo	lle-Shotgun Vizzina,Christopher rush middle for 20 yards gain to the White48 (Venables,Tyler), 1ST DOWN.
10	4	3rd and 5 on WHI25
	No Hudo	lle-Shotgun Pearman,Trent rush middle for 10 yards gain to the White35 (Anderson,Jamal), 1ST DOWN.

All Plays Gain of 20+ 4 Plays for 152 total yards				
Yds	Qtr	Context/Play		
49	2	1st and 10 on ORA49		
	(03:45)	No Huddle-Shotgun Pearman,Trent rush middle for 49 yards gain to the Orange00 TOUCHDOWN, clock 03:45, 1ST DOWN.		
44	1	1st and 10 on WHI44		
	(09:14) No Huddle-Shotgun Klubnik, Cade pass intercepted by Feagin, Tavoy at White 26 Feagin, Tavoy return 44 yards to the Orange 30 (Patt-Henry, Olsen), out of bounds.			
39	3	1st and 10 on WHI17		
	No Huddle-Shotgun Vizzina,Christopher pass complete deep right to Sapp,Josh for 39 yards to the Orange44, End Of Play, 1ST DOWN.			
20	1	2nd and 7 on WHI28		
	No Hud	dle-Shotgun Vizzina.Christopher rush middle for 20 yards gain to the White48 (Venables,Tyler), 1ST DOWN.		



Orange Explosive Plays White vs. Orange (Final) 04/06/2024 at Clemson, South Carolina



Orange

Passing Plays Gain of 15+7 Plays for 154 total yards (79% of total passing yards)

Yds	Qtr	Context/Play
55	3	1st and 10 on ORA2
	No Hudo	lle-Shotgun Klubnik,Cade pass complete deep middle to Randall,Adam for 55 yards to the White43 (Webb,Kylen), 1ST DOWN.
19	1	3rd and 8 on ORA37
	No Hudo	lle-Shotgun Klubnik,Cade pass complete short left to Williams,Antonio for 19 yards to the White44 (Billings,Rob), out of bounds, 1ST DOWN.
18	4	2nd and 5 on WHI38
	No Hudo	lle-Shotgun Klubnik,Cade pass complete short left to Streko,Peyton for 18 yards to the White20 (Feagin,Tavoy), 1ST DOWN.
17	1	1st and 10 on WHI37
	No Hudo	Ile-Shotgun Pearman, Trent pass complete short middle to Williams, Antonio for 17 yards to the White20 (Brown, Sammy), 1ST DOWN.
15	1	2nd and 5 on ORA48
	No Hudo	lle-Shotgun Pearman, Trent pass complete short middle to Wesco Jr., Bryant for 15 yards to the White37 (Brown, Sammy), 1ST DOWN.
15	3	2nd and 15 on ORA30
	No Hudo	lle-Shotgun Pearman, Trent pass complete short right to Crosby, Jackson for 15 yards to the Orange45 (Hendricks, Jacob), 1ST DOWN.
15	3	1st and 10 on WHI44
	No Hudo	lle-Shotgun Pearman,Trent pass complete short middle to Pope,Banks for 15 yards to the White29 (Brown,Sammy), 1ST DOWN.

Rushing Plays Gain of 10+ 3 Plays for 40 total yards (68% of total rushing yards)

Yds	Qtr	Context/Play
15	2	3rd and 3 on ORA47
	No Hudo	dle-Shotgun Green,Jarvis rush middle for 15 yards gain to the White38 (Webb,Kylen; Dixon,Noah), 1ST DOWN.
13	2	2nd and 8 on ORA27
	No Hudo	dle-Shotgun Streko,Peyton rush middle for 13 yards gain to the Orange40 (Webb,Kylen), 1ST DOWN.
12	3	1st and 10 on WHI29
	No Hudo	dle-Shotgun Pearman, Trent rush left for 12 yards gain to the White17 (Brown, Sammy), 1ST DOWN.

All Plays Gain of 20+

	7 ·, 0 · . · . · . · . · . · . · . · .			
2 Plays for 79 total yards				
Yds	Qtr	Context/Play		
55	3	1st and 10 on ORA2		
	No Hud	dle-Shotgun Klubnik,Cade pass complete deep middle to Randall,Adam for 55 yards to the White43 (Webb,Kylen), 1ST DOWN.		
24	1	2nd and 10 on WHI25		
	(01:16) No Huddle-Shotgun Vizzina, Christopher pass intercepted by Anderson, Jamal at White24 Anderson, Jamal return 24 yards to the White00, End Of Play TOUCHDOWN, clock 01:16.			
		1 My 1000110 1111 0100K 021201		